## 2022 ANNUAL REPORT





## **OUR PURPOSE**

Providing football and netball participation to the Southern Community.

## **OUR VALUES**

Trust
Accountability
Inclusiveness
Innovation





## **CONTENTS**

2	SFNL Board of Management	34	2022 Award Recipients
3	SFNL Administration	36	2022 Teams of the Year
4	Life Members	38	2022 Ladders
6	Hall of Fame	44	Football Best & Fairest Winners
8	SFNL Member Clubs	46	Football Leading Goal Kickers
9	SFNL Participation Summary	48	Football Grand Final Best on Ground
10	Chair's Report	50	Netball Best & Fairest Winners
12	CEO's Report	52	Netball Leading Goal Shooters
14	Football Operations Report	53	Netball Grand Final Best on Court
20	Netball Report	54	Football Finals Series Finishes
22	Umpiring Report	57	Netball Finals Series Finishes
26	Media Report	59	Club Champions
28	2022 Premiership Winners	60	Finance Report







## SFNL BOARD OF MANAGEMENT



MARC GAUCI Chair



GARRY CRANNY
Vice Chair



PAUL SHOEBRIDGE Treasurer



**RICHARD SMITH** 



**DARREN MCLEOD** 



**GAYANN WALKER** 



**GREG RYAN** 



**SARAH RADLOW** 



**NATALIE LOW** 

## **SFNL ADMINISTRATION**



**LEE HARTMAN**Chief Executive Officer



**DAVID JENNINGS**General Manager Operations



**LUKE HENRY**Football & Administration
Coordinator



**WES GARTH**Commercial & Events
Manager



**SUE KIMBER**Netball Operations
Coordinator



**JENNY MOUAT**Finance Manager



TRAVIS SWITZER
Club Development



BELINDA FERGUSON SFNL Netball Administration Officer

## **UMPIRING DEPARTMENT**

**DIRECTOR OF UMPIRING** 

Peter Marshall

UMPIRES ASSOCIATION

**PRESIDENT** 

**Travis Thompson** 

**SECRETARY** 

Tony Levett

## **LIFE MEMBERS**

## SOUTHERN FOOTBALL NETBALL LEAGUE

(FORMERLY ESCFA LTD. AND SFL INC.)

# 1993 K.B. Carter 1994 A. Liddell 1995 W. Gould 1997 P. Marsh 1999 S. Yeomans 2000 D. Corless 2001 D. Pitman K. Brownscombe J. O'Connor N. Kellett 2002 A. Goodes 2003 R. Gould

2003 R. Gould S. Hill 2004 T. Williamson

D. Luttrell
J. Bennett
L. Marshall

2006 H. Laurenson K. Handley

> T. Easey R. Bray I. Bennett

2008 E. Lloyd-Griffiths

2010 S. Barnes K. Mark

2011 J. P. Lefebure

S. Bayes D. Cox

2012 D. Avery

2018 D. Smith

## FORMER SESFL INC. (1963 - 1992)

1992 L.R. Bailey G. Hunter

## FORMER EASTERN SUBURBS CHURCHES FOOTBALL ASSOCIATION LTD.

A. Anderson W. David L. Williams C. Curtis I. Steain P. Hiscock B. Quinton D. Blyth W. Matthews A Johnstone M. Anthony R. Yeomans B. Cooper I. Meneilly A Broadhead R. Hennessey M. Anderson G. Owen W. Woods B. Hosking K. Pemberton J. McMenamin K. Stuart D. Pignolet H. Blackwell J. Honey K. Dempsey N. Jacobs J. Steven N. McDonell R. Leman L. McKiernan T. O'Shea R. Savage

## FORMER SOUTH EAST SUBURBAN FOOTBALL LEAGUE INC.

(FORMERLY CODFL AND ESFL)

1966 H. Malcolm1967 G. McGan1968 L. Aitken1970 D. Doll

1970 D. Dell1974 L. Kelly

1976 J. Kenny

J. Famularo 1977 J. Tuahn

D. Malcolm

1978 A. Lowe

1979 F. Johnson

1980 P. Schiltz

1981 B. Hill

1983 A. McLean

1984 P. Wilkins1985 S. Smith

1986 L. Reynolds

1987 T. Rowe1988 B. Marriott

1989 N. Egan

1990 P. King

1991 R. Spaulding

## FORMER CAULFIELD OAKLEIGH DISTRICT FOOTBALL LEAGUE

## 1938 W. Wilde 1939 A. Young 1940 E. Cameron 1941 A. Rogers 1942 C. Fitzsimmons 1943 W. Bristowe 1944 F. Clegg 1945 H. Sayers 1946 E. Clements 1947 T. Osborne 1948 F. Coates 1950 J. Ellis 1951 J. Hogan 1952 C. Barnes 1953 H. Davies 1955 F. Martin 1958 G. Randall 1959 F. Allen 1960 H. Adams 1961 P. O'Donoghue 1962 S. Le Lievre 1963 G. Rule W. Jeffreys N. Bell

## FORMER EASTERN SUBURBAN FOOTBALL LEAGUE

1937	H. Jenkins
1946	A. Wadsworth
1948	R. Harvey
	H. Hale
1950	W. Dyer
1951	J. Edward
1952	F. Horkings
1953	G. Mottrom
1954	K. Pratt
1955	H. Milner
1956	F. Mills
1957	D. Drummond
1958	J. Slade
1959	R. Smith
1960	A. May
1961	R. Fraser
1963	H. Barnes
	L. Blackman
	Н. Норе
	K. Lear
	A. Mays


## **FEDERAL FOOTBALL LEAGUE**

J.W. Allnut	H. Lyon
E. Baxter	C. Kerr
J. Barker	A. Mackay
J. Barker (Jnr)	R. Merlo
J.W. Beckwith	D.E. Molloy
P. Brennan	P. Molloy
S. Brew	L. O'Mara
V. Collis	H.P. Petersen
T. Connor	R. Phair
C. Green	D. Patterson
H. Crowe	H. Patterson
R. Douthie	F. Pritchard
J. Drinan	A. Rose
C. Fenwick	C. Taylor
J.W. Furmedge	E.F. Waddell
F.R. Hogg	P. Walker
J. Johnstone	B. White

## 2015

## **HALL OF FAME**

The Southern Football Netball League Hall of Fame was established in 2015 to acknowledge and celebrate persons who have made significant contributions to the SFNL or the forerunners of the SFNL, being the Federal Football League, Eastern Suburbs Churches Football Association and South East Suburban Football League.



**SPAULDING** 

**WOODS** 

# 2021 2018 2017



**SHAW** 



**GARRY LUTTRELL** 



**MATLOCK** 



**MARK SEYMOUR** 





KEN



**KINGSLEY** 

**ELLIS** 

**MARGARET TORPY** 



**EMRYS LLOYD-GRIFFITHS** 

**DAVID** 



**DARYL PITMAN** 





**RAY** 



**TREVOR** 




**ROSS GOULD** 



**ALAN FLINT** 

**BRIAN** 

**MARRIOTT** 



**COLIN** 

**ANDERSON OAM** 



**CROFTON MUDGE** 



**SHANE MORWOOD** 



**TONY COOPER** 

## **2022 MEMBER CLUBS**



Ashwood



Bentleigh



Black Rock



Carrum Patterson Lakes



Casey Thunder



Caufield Bears



Cerburus



Chelsea Heights



Cheltenham



Clayton



Cranbourne



Dandenong



Dingley



**Doveton Doves** 



Doveton Eagles



East Brighton



East Malvern



Endeavour Hills



Frankston



Hallam Hawks



Hampton



Hampton Park



Heatherton



Highett



Keysborough



Lyndale



Lyndhurst



Moorabbin



Mordialloc



Murrumbeena



Narre South Saints



Port Melbourne Colts



Sandown



Skye



South Mornington



South Yarra



Springvale Districts



St.Kilda City



St.Pauls -McKinnon

## SOUTHERN FOOTBALL NETBALL LEAGUE PARTICIPATION SUMMARY

2022



**521**PARTICIPANTS
15 CLUBS
15 TEAMS

3737
PARTICIPANTS
38 CLUBS
95 TEAMS



**FEMALE** 

**MALE** 



240
PARTICIPANTS
220 MALE
20 FEMALE

**UMPIRES** 

1200
PARTICIPANTS
30 CLUBS
98 TEAMS



**NETBALL** 

## **SOCIAL MEDIA**



**1,725** FOLLOWERS



**11,188** FOLLOWERS



2,600 FOLLOWERS

## RSEA PA

## **CHAIR'S REPORT**

## **MARC GAUCI**

## **CHAIR**

Our full season in season 2022 enables us to be able to shout out again about a celebration of our successes and all the great value we deliver to our community after we finally got to hit the fields and courts after a near 2 year hiatus.

Simply put it's all about having fun whilst playing respectfully, as I called out a few years ago we collaborate off the field and compete on the arena.

Our success this last year allows me to share with you that we have the day to day pleasure of managing;

- 39 clubs
- 11 LGAs
- 41 + community sporting venues /grounds
  - (39 home club venues & RSEA Park, SDNA)
- 5698 participants (3957 men, 1741 women (30% women)
- 208 teams, (95 men / 113 women)
- 25 divisions

Our Coaches, Volunteers, stakeholders and sponsors are acknowledged as significant contributors to our success and we thank them for their continued support this last year.

## **UMPIRES**

- 240 x Umpires Male (220) vs Female (20)
  - Overall AFLV is heading towards 20% female umpires by 2025 and 40% by 2030.

## **MEN'S FOOTBALL**

- 3737 participants, 38 clubs, 95 teams, 11 Divisions
  - 4 x Divisions of men's senior football
  - 4 x Divisions of men's reserve football
  - 1 x Division of Thirds football
  - 2 x Divisions of U19 men's football

## **WOMEN IN SPORT**

 In 2022, we launched our Southern Squad which is a focus group for the women in our southern community.

## **WOMEN'S FOOTBALL**

- 521 participants, 15 clubs, 15 teams, 2 divisions
  - o 2 x Divisions of women's football

## **WOMENS NETBALL**

- 1200 participants, 30 clubs, 98 teams, 12 divisions
  - 12 x divisions of netball

## **BOARD ATTENDANCE FIGURES**

## **FIXTURING**

• Fixtures = > 1,000 Football matches p.a. ... > 700 Netball matches p.a.

We as your League Board are making sure we lead by example and all in our Southern community understand and are truly living to our values of;

• Trust, Accountability, Inclusiveness & Innovation

Your Board has positively changed in the last 12 months and we will continue to refresh to remain relevant and contemporary to the needs of the League whilst it is focused on adequately representing all our stakeholders – we now have a Board of 9, 6 males and 3 females.

I would like at this point to call out the fact that Gayann Walker who has given our League over 3 years of incredible professional and personal support whilst managing a very busy Legal and Pro-bono schedule has opted not to re-nominate and retire from the SFNL Board. For those that have had the privilege of meeting or hearing from Gayann about her women in sport initiative named Southern Squad, I'm sure you will agree with me that she was a trusted, 150% committed and a visionary member of the Southern family and will always be so. Thank you, Gayann.

Our Strategic plan which has just been refreshed sets out to improve and protect us for the future. We are genuine in being open and transparent in our engagement to ensure everyone has a voice.

Lee Hartman undoubtedly is one of the best and now the most experienced CEO in all of the 9 Metro Leagues and Lee is very well supported by David Jennings, Wes Garth, Sue Kimber, Luke Henry, Jenny Mouat, Peter Marshall and Belinda Ferguson.

We have big plans for 2023 in developing a new Football and Netball integrated model that aims to make "Southern" a destination league for Community minded clubs.

In 2023, we celebrate our 30ieth anniversary as Southern.

We will continue to strive to do our best in 2023, have fun, play hard and respectfully, celebrate our successes along the way, go Southern.

Board member	Years on board	Years in current role	Board meetings attended- total 2022	Strategic planning day
M Gauci	13	5	9	1
G Cranny	17	15	9	1
P Shoebridge	4	4	9	1
R Smith	5	5	8	1
G Walker	3	3	9	1
D McLeod	3	3	8	1
G Ryan	3	3	9	1
S Radlow	1	1	7	1
N Low	Joined Aug 2022		1	1



## **CEO'S REPORT**

## **LEE HARTMAN**CHIEF EXECUTIVE OFFICER

What an outstanding year of Football and Netball. It was great to be back playing, especially returning to a very successful finals series. There have been some challenges getting back on the park, but it was great to be back. Right across the season we saw increased crowds, I think people understood what the community and what football and netball meant to them when we didn't have it. Crowds at finals are up 30% across the board.



Firstly, congratulations must also go to all the Divisional Winners in Football and Netball for 2022. Well done to Cranbourne, first year in the competition to win the Division 1 flag was a great effort, Cheltenham coming so close once again after a stellar season. Chelsea Heights winning the Division 2 premiership in a 2 point thriller with that last 5 minutes as tense as you would see, end to end with no scores, incredible, a special shout out to Doveton Doves, also their first year in the SFNL and to come so close was a credit to their club. To Black Rock taking out the 3rd Division title by 1 point over a desperately unlucky Murrumbeena who had led until late in the game and to Lyndhurst in winning Division 4. Runners up in 2018 & 2019 they were due, if you thought 'Beena were unlucky, spare a thought for Frankston Dolphins, undefeated all year and to go down by 8 points was heartbreaking for them. The Women's Football Competitions this year were evenly played, where the Premiers were Endeavour Hills in Division 1 knocking off the also undefeated Casey Thunder and Black Rock in Division 2, their first ever year in Woman's football. A great effort. Dingley took out A1 & Port Melbourne Colts A2 of the Netball in a great day of netball where no fewer than 12 teams won Premierships, well done to all.

2022 has been great to be back playing footy and to have our Division 1 Grand Finals at RSEA Park Moorabbin, the home of the SFNL. It's been a long journey to get back to finals, the venue has changed a lot since 2019, mainly the scoreboard and the grandstand, but we now have a first-class facility for years to come for SFNL finals, congratulations to all involved, a special thank you to all stakeholders and contributors.

Like all we faced many challenges over the last 3 seasons. I'd like to thank the Board, led by Chair Marc Gauci with support from Garry, Paul, Gayann, Richard, Darren, Greg, Sarah & Natalie, to the SFNL staff David, Wes, Sue, Luke, Jenny and the SDNA role shared between Sophie & Belinda and to all 39 member clubs for embracing the fluid nature of it all, we could not have got through without all of your support.

I'd like to thank the League partners, in particular the Bendigo Bank, our major partner for the last 3 seasons.

To the Sandown Park Greyhounds, we thank you for your ongoing support of both our League and our Pride round, and also for hosting our League Presentation night this year on September 30th. To Blackchrome, thanks for your support with the on-field game day apparel. To Gameface for our media work and to our other partners AV Jennings, Top Notch Trophies, Ivans Pies and AFL Victoria.

I would like to thank our Umpires, to our director of umpiring Peter Marshall well done on your work over a number of years and to all of our weekly netball umpires, a job well done. Our relationship with the St Kilda FC is one of strength. We are now working with them on community initiatives, commercial opportunities and sharing services such as IT, coaching and trainers opportunities and our successful St Kilda FC Development program, giving league participants the opportunity to participate in the program that gives them a first hand look inside an AFL club with both on and off the field education over a period of 8 weeks.



We have a great working relationship in the office with AFL Victoria. We are working closer together to promote participation and pathways, something our member clubs are crying out for, a lot of work to be done in this space.

The SFNL has had 4 new clubs over the last 3 years and is now a destination league due to our professionalism, our flexibility with team entry and participation and the growth of the urban sprawl into the east. We plan for continued growth and that will be the league's biggest challenge over the next 5 years.

I look forward to seeing you all at the football & netball in 2023, enjoy the off season and thanks again for making our league what it is.



## **FOOTBALL REPORT**

## **DAVID JENNINGS**GENERAL MANAGER - OPERATIONS

After the disappointment of an abrupt end to the 2021 season, we all embraced the return of football with a determination to deliver a standout year for all our competitions. This is a credit to the hard work from all our Member Clubs and volunteers that have demonstrated tireless commitment on the frontline.

We were tested throughout the year with the challenges of reactivating during COVID. The Hampton Football Club moved from Division 2 to Division 4 in pre-season due to a lack of playing numbers. Furthermore, the League also experienced an unprecedented total of 53 forfeits from teams in all grades throughout the season which challenged both Clubs and the Umpiring department. We overcame these challenges together to the benefit of community football and achieved growth across the League.

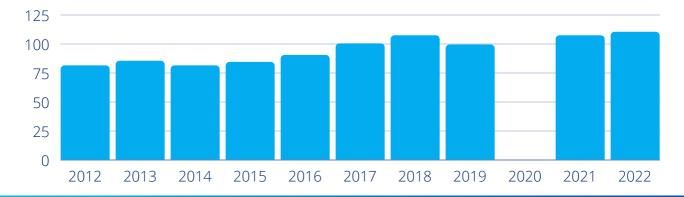
The importance of local sport and being involved in the community and the benefits that it brings cannot be overstated. For everyone passionately involved in our game, your demonstrated resilience, desire and efforts to get your teams onto the field each week in a safe manner is greatly appreciated.

## **Competition Growth**

We welcomed the Cranbourne Eagles and the Doveton Doves to the League who have made an immediate positive impact after completing successful seasons. The League also experienced growth in Women's and Under 19's football with new teams and increased participation.

The SFNL provided the opportunity for 4,258 registered participants across 39 Member Clubs to be involved in organised community football in season 2022. This was made up of 3,737 male players from 110 teams and 521 female players from 15 teams from and 15 Member clubs (including the combined Moorabbin and St Paul's McKinnon team).

Overall team numbers in football were up from 2021.



## **Development Squad**

In partnership with the St Kilda Football Club, the League delivered the second year of the SFNL Development Squad. The Development Squad provided our competitions most up and coming male and female players with the opportunity to be trained and educated by some the in the industry's elite professionals.

The program was delivered by Coaches Trent Dennis-Lane, Chris McKay and Selena Karlson over 6-8 weeks and consisted of a mixture of on-field drills and off field presentations from experts in the AFL industry. Below are some of the on-field skills and off-field presentations that the group went through during the program.

## On-Field Skills & Development

- Kicking biomechanics
- Ground balls technique
- Goal kicking preparation
- Body work technique
- Handballing craft
- Transition
- Marking technique and craft

## On-Field Skills & Development

- Goal Setting
- Leadership & professional standards
- Performance nutrition fundamentals
- Yoga
- Mental preparation
- Welfare & Lifestyle
- Game vision

I would like to thank the Trent, Chris and Selena for their invaluable contributions to the development of our SFNL talent. Furthermore, I would like to extend a thank you to Matthew Crozier, Cam Roberts and Brad Crouch from the St Kilda Football Club for their support of the program.

## **Club Sustainability Program**

In order to maintain, support and grow Australian football at the community football level it is important that teams fielded by community Clubs are as strong and well matched as possible.

The 2022 season marked the seventh year of the state-wide Community Club Sustainability Program (CCSP) with the enforcement of both the Player Points System (PPS) and Player Payment Rules for all Senior Men's grade competitions.

## **Player Points**

The League assessed a total of 3,628 male participants and allocated a player points value between one and six which is determined by the level of football that player has played over the current and previous three seasons. Each senior team in the SFNL were allocated a maximum player points cap of 46 per match for the season which remains unchanged from 2018. The below table outlined the averages for all senior men's teams by division and final ladder positions for the 2021 season.

Competition	Competition PPA Average	Club	Ladder Position	Lowest PPA	Highest PPA	PPA Average
		Bentleigh	9	25	36	30.11
		Cheltenham	1	25	34	28.4
		Cranbourne	2	22	30	23.59
		Dingley	4	27	35	30.63
		East Malvern	10	33	44	38
Division 1	34.32	Mordialloc	8	37	42	39.33
Division	34.32	Port Melbourne Colts	7	33	46	40.11
		Springvale Districts	6	39	46	43.83
		St Kilda City	5	32	43	37.81
		St Paul's McKinnon	3	26	34	31.4
		Caulfield Bears	4	31	44	37.68
		Chelsea Heights	1	36	42	39.16
		Doveton Doves	2	36	45	40.21
		East Brighton	5	33	44	37.29
Division 2	36.87	Hampton Park	6	41	45	43.62
		Heatherton	9	35	43	38.94
		Highett	7	28	37	32.88
		Keysborough	3	27	35	31.56
		Skye	8	27	34	30.56
		Ashwood	3	27	35	30.65
		Black Rock	2	37	43	39.62
		CPL	4	32	38	34.37
		Clayton	7	29	36	32.17
Division 3	34.67	Endeavour Hills	5	25	31	29.39
		Murrumbeena	1	32	43	37.6
		Narre South Saints	6	34	43	38.56
		South Yarra	8	29	39	35.06
		Cerberus	9	32	44	38.94
		Dandenong	5	30	41	35.89
		Doveton Eagles	10	34	43	37.71
		Frankston Dolphins	1	33	44	37.55
Division 4	33.72	Hallam	4	25	31	27.1
DIVISION 4	33.72	Hampton	8	26	33	28.94
		Lyndale	6	32	40	35.11
		Lyndhurst	2	28	45	35.67
		Moorabbin	7	24	31	27.72
		South Mornington	3	29	35	32.58
League PPA Average	34.89					

## **Player Payments**

The support for community football competitions and participating Clubs and the opportunity for players to develop and display their skills depends upon those competitions being conducted between evenly matched and financially viable Clubs. The pursuit of these objective assists in attracting and maintaining the interest of players, supporters, officeholders, sponsors and volunteers, all of whom are essential for community football competitions and Clubs.

To assist in achieving these objectives, the Southern Football Netball League (SFNL) has Adopted the Player Payment Rule (PPR) in which the player payment allowance (salary caps) outlined below were enforced in 2022 to ensure each Club could compete equitably and sustainably.

- Division 1 \$100,000 (maximum cap for all Metro Leagues)
- Division 2 \$75,000
- Division 3 \$40,000
- Division 4 \$30,000

AFL Victoria in conjunction with the League completed several reviews of SFNL Member Clubs throughout the season to ensure the Player Payment Rules were being adhered to and that all submissions were accurate and timely. I would like to thank all Member Clubs that were selected to participate in the audits for their cooperation and assistance in facilitating this process.

I would also like to thank the AFL, the appointed Integrity Officer and all Member Clubs for submitting the budget and player declarations as per the requirements with the Player Payment Rules & Guidelines Policy.







## **Tribunal and MRP**

The League continued with its robust Independent Tribunal and Match Review Panel (MRP) procedures for 2022. This was underpinned by the invaluable return of key appointments to ensure consistent outcomes were achieved and met with community football expectations.

On-field behaviour had once again been outstanding. Whilst a couple of serious incidents had created headlines throughout the season, these incidents remain isolated and were addressed quickly by the League with the cooperation and full support of the Member Clubs involved.

We were delighted by the return of Andrew Lefebvre as the Chair of the Independent Tribunal and was ably supported by eight Panel Members over the course of the season. Iain Findlay continued in his role as the Appeals Chair and Kim Brimelow commenced his fourth year with the SFNL as the League Prosecutor. All appointments once again demonstrated their immense experience and professionalism in support of the League's disciplinary procedures which is highlighted by the achievements below.

The SFNL made a total of 107 reports under the Laws of Australian Football and the League By-Laws of players and officials during the year. Of the total reports, 98.13% (105) received a suspension via an accepted Set Penalty or guilty finding at the Independent Tribunal with a combined total of 246 matches in suspensions being handed down. A total of 76 Set Penalties were offered by the officiating Umpires, MRP and the League, in which were 93.4% (71) were accepted. Thirty-four out of 36 (94.4%) of Independent Tribunal hearings returned a guilty verdict. These statistics indicate we are making the right reports in which the charges are being correctly prosecuted to ensure the League remains a safe and enjoyable place for our participants.

The League would like to thank the entire Independent Tribunal, the MRP, Kim Brimelow and Iain Findlay for their dedication of time, efforts and commitment League.



## **Finals**

It had been 1,051 days between the final siren of the 2019 SFNL Division 1 Grand Final and the return of the SFNL Final Series with the first bounce of the Women's Semi Final at Clayton. The Finals is undoubtedly the most exciting time to be a part of our great game.

A total of sixty-four matches were played over seven weeks at 5 venues which was understandably a test of endurance for everyone involved. An incredible amount of work is required to successfully deliver a Final Series. On behalf of the League, I would like to thank the St Kilda Football Club and the following host Clubs and volunteers that worked tirelessly over the six weeks of football Finals –

- Cheltenham Football Netball Club
- Clayton Football Netball Club
- Doveton Eagles Football Club
- Mordialloc Football Netball Club

Twenty-eight out of our 39 Member Clubs competed in the 2022 SFNL Finals Series across the 13 grades of football which is a great representation of the League. What is pleasing to highlight was the competitiveness of all matches as teams were evenly matched throughout the Final Series. The average winning margin for the entire Final Series was 25.7 points and for the Grand Finals it was even closer at 16.15 points.

A special congratulations to the nine Member Clubs and 13 teams that achieved the ultimate success in season 2022.



To all the committees and wonderful volunteers who contribute so much value at your Club, our competition and wider community, thank you once again for your unwavering support. Your demonstrated commitment and effort that ensures each year is a continued success is truly appreciated

In closing this report, I would like to thank the SFNL team. To my colleagues Lee Hartman, Luke Henry, Sue Kimber, Wes Garth and Jenny Mouat, thank you for support and congratulations on a very successful year. To Peter Marshall, thank you for support, genuine friendship and leadership of our Umpires.

I look forward to continued innovation and to a bigger and better year in 2023.



## **NETBALL REPORT**

## **SUE KIMBER**NETBALL OPERATIONS COORDINATOR

The growing SFNL netball competition saw us bounce back from 2021 with 98 teams from 30 clubs competing in 2022 over 12 divisions.

New clubs to enter teams came from Cranbourne, Doveton Doves and East Malvern with Aspendale Arrows expansion to include Edi-Asp NC players. Once again grading was conducted over the first 2 weekends with mini matches being played, leaving a 14 week home and away fixture. With the majority of divisions having 8 teams this ensured everyone played each other twice.



The season was quite difficult to manage for club co-ordinators and match day personnel, with Covid still affecting player and umpire numbers. If you were lucky to stay healthy then you were off on holidays so there was a lot of fill ins playing throughout the year. This in itself, caused some concerns and the new netball system, Netball Connect, was not so easy to navigate. During the year we had 1381 registered players which included 322 fill-ins.

This season we had access to Olive Road Eumemmering courts and scheduled between 2 and 4 games there every Saturday. This venue is run by Casey NA and I thank Cindy for her assistance in setting up the courts for us. Thank you also to our new courtside supervisor, Tracie Battye, who controlled the timing and scoresheets for those games. Many matches were played at home courts alongside the football matches and this was a focus for the League in the fixturing of games. With more clubs having home courts this will open up more venues as we currently use all 16 courts at Rowan Rd Dingley.

Showcase games were played on a cold Thursday night in May at Dales Park South Oakleigh when Cheltenham played Dingley in all 4 x A grade divisions.

Pride Cup round was hosted by Parkdale Vultures who played Murrumbeena in their A4 match. The result saw Parkdale Vulture win their first piece of silverware in netball.

Murrumbeena FNC also celebrated NAIDOC week with their A2 team sporting an eye catching designed uniform and was the talk of the courts that week.

We are very proud of the collaboration between SFNL netball clubs. The way they support each other with rescheduling of games so that clubs can celebrate organised functions when the footy is being played at home. Every week there were matches played midweek or early Saturday mornings.



Thank you also to our wonderful Team White – the ladies and gents in white that officiate on all our matches.

The SFNL development fund was used to increase our umpire list and have regular mentors available each week. We had 128 umpires this season with many doing 2 to 3 games per week. Congratulations to the following ladies who achieved their C badge this year – Sinem Ibrahim (Bentleigh), Marley Haenga, Charlotte Fox and Kyana Gordon (Dingley), Olivia Bruce (St Kilda City), Olivia Wilksch (Parkdale Vultures), Kelsey Smith (Springvale Districts) and Bridgette Gilley (AANC).

With 2 B badge awards going to Holly Guthrie (St Pauls McKinnon) and Georgie Whittle (Cheltenham) we are looking to further develop the League through our umpires in 2023. After the Home and Away games had been completed the ladders were set for a competitive finals series with 25 of the 30 clubs being represented. Well done to Narre South Saints, Parkdale Vultures, Port Melbourne Colts and Skye playing in their first finals series with East Malvern and Doveton Doves playing in finals in their inaugural year in SFNL competition.

In the lead up to the Grand Finals we held the Women's Finals Series Breakfast where the 2022 Team of the Year was presented. AJ Ballantyne (Dingley) was named Coach of the Year again and was also the successful winning coach of the A1 match in the Big Dance.

Congratulations to all the winning clubs with Dingley, Port Melbourne Colts, South Yarra and Hampton Park winning multiple Grand Finals. Teams were presented their winning cups and flags on the podium in front of their adoring supporters, in what was a resplendent day at Dingley to cap off a terrific season.

The online vote count was well received with all 12 divisions covered over the last 4 rounds, along with announcing the leading goal shooters. This then enabled the winning recipients to accept their trophy or medal at the League Award Night.

The award for Netball Administrator of the Year was also presented on the night and went to Marjorie Quiambao (Springvale Districts FNC) as she led her band of merry ladies all year, managing over 100 players for their 8 teams entered.

Thanks must also go to my right hand ladies, Kim Pentreath (Umpire Supervisor) and Lyn Wilkosz (Court Supervisor) for supporting the League and myself throughout this season. With help also from SDNA committee, Peta Young and Shannon Fox and the most popular lady, Canteen manager, Loretta Gent.

I expect 2023 to be even bigger again if that's possible. More clubs are looking to introduce netball to cater for their female members and grow their clubs.



## **UMPIRING REPORT**

## **PETE MARSHALL**DIRECTOR OF UMPIRING

I firstly want to acknowledge Marc Gauci, Garry Cranny, Lee Hartman, David Jennings and Luke Henry from the League and thank them for their support and efforts throughout the season - I couldn't have asked for anymore assistance or support. Also, thank you to all Member Clubs, Presidents, Coaches and lastly, the Players.

COVID tested all of us and the match day experience and environment has done a full circle in the SFNL for the better. Acknowledged and appreciated. I truly believe the SFNL is good place to both play and umpire.

## The Year

The year was interesting to say the least and at times challenging for all of us in community football for clubs, players and the League included. COVID decimated our numbers, however, with the diligence shown by our Coaches and Umpires we filled 92% of our appointments and the Clubs supported us like never before.

The one constant in Finals is that we are always there. We make the Finals every year, but don't win a flag or drink out of the cup. Maybe some do but the satisfaction we get knowing we have played our role on putting on a good show and ensure the right team wins is enough. That goes week in week out, and for many, the season started way back in February. Straight into pre-season games which were numerous and spread, Good Friday, Anzac Day and Friday night games etc. And of course, the Women's competition is growing, so our effort to fill all games each week was certainly challenged. No doubt we were under the pump from the word go and I'm so proud of our achievements.

The role of our Umpire's must be recognised and respected by the Coaches, Players, Officials and Spectators. The Umpire has complete authority over Players and Coaches from the moment that he or she walks onto the football field until the game is over. This year I have no doubt the football world in our neck of the woods took this on board and the degree of acceptability and respect was grateful and accepted.

It is an important reminder to everyone involved in our game of the consequences if you abuse an Umpire. Over two and a half thousand Umpires in Victoria leave the game each year with 50% of those Umpires citing 'abuse' as the main reason for giving it away. These types of actions can have a much greater impact than what you think, and we need to treat Umpires with absolute respect, as much as we need also to command respect. The League has supported us in this area and our Umpire abuse was at an all-time low.

## **Our People**

I would like to thank our coaching team which included Glenn Emery, Pete Bailey, Mark Mounsey, David Smith, Jason McNeice, Mitch Lea, Craig Davenport and Brett Marriott for an amazing effort this season. And to Les Stuart for his outstanding contribution many thanks. On the bench in the finals we have the best seat in the house almost.

The SFNL Umpiring fraternity remain an inclusive group -

- We have umpires from 14 to 78 years of age from diverse backgrounds and encourage female participation in all disciplines of umpiring;
- The Umpires travel from Gippsland, Footscray, Peninsula and the CBD to umpire in the SFNL (they are not just locals);
- Nearly the entire SMJFL Coaching group is comprised of SFNL Umpires who give up their time on a Sunday to develop young talent. So well done to the team at the SMJFL.

Thank you to the SFNL Umpires Association led by Travis Thompson and Tony Levett for their wonderful efforts to ensure things ran smoothly at the tribunals, after training gatherings, clothing and the Umpire's well-being - many thanks to you and the Committee.

## The Numbers

- 236 registered SFNL Umpires which we look forward to building back up. What a resolute group to get the job done with an average of 27.5 games umpired by each in season 2022.
- The 'three umpire system' has become the norm and we must continue to push for this.
- Weekly basis 50 games played with over 3,500 participants including Umpires, Players, Officials and support staff.
- Nearly 300 appointments weekly.
- 38 Club's venues from Port Melbourne to Cerberus, across to Cranbourne and up to Balwyn a big area to cover.



## The Pathway and Representation of the SFNL

As you can appreciate, an enormous amount of work goes into the continual development of the Umpires in our League and in turn the standard of which they hold themselves too. The SFNL has set the benchmark in many areas which is a testament to the SFNL Umpiring fraternity.

The relationship with the SMJFL must be recognized and must continue to develop. The SFNL is the progression for the young Umpires to develop and feel safe.

- The SFNL currently have 14 Umpires officiating in the State League.
- Early season a number of our development umpires officiated in NAB League Under 16 and 18's Boys and Girls games and VFLW games. Great experience.
- AFL Victoria Umpiring Academies were offered to our group and we had 13 Umpires participate in the program with some Umpiring in the VLine Championships in April in Shepparton.
- A number of the VLine Umpires were selected to the Accelerator Squads where they trained with the VFL Umpires at Collingwood and were included in Coaching sessions.








From this experience and development of our Umpires, they have a good chance of being offered a spot on the VFL list for next season. Our future is looking bright. I would like to acknowledge and thank Andrew Talbot AFL VIC UMP DEV Officer for his support and the opportunity he gives our group.

To all Umpires who signed up, I only hope you all enjoyed their experience, made new friends and look forward to returning in 2023. Many thanks for your commitment.



## The Finals

This was our first Finals Series in 3 years - everyone was hungry. Our performance this series were as good as I can remember in any organisation I have been with. To blend into the game, pay the majors, control the game efficiently and work as a team has been our cornerstone. To give so many an opportunity with a mix of youth and experience has been my highlight.

Working hand in hand with the League and partners our Finals have gone to a new level and the tight finishes have tested us but at the same time we have contributed in producing a good brand of community football. To go unnoticed and blend into the game.

Congratulations to all Umpires who officiated in the Finals games.

Overall, there were 410 appointments during the Finals. We had 13 Grand Finals to adjudicate in and over 100 Grand Final appointments to make.

	Field	Field Boundary	
Under 23	12	25	8
Under 30	23	32	12
Over 30	15	4	14

Our mantra was to Reward, Retain and Develop.

Before I close, some might not always agree or even like me, however I never want it to be about me, I've always wanted to make our world a better place for all to enjoy and do our job.

Seven years ago I came to the SFNL, and after many changes, today we find the League in great shape and I hope I have done my bit in being a terrific community League to be involved in.

At this stage of my life with other pursuits to chase, I will be passing the baton over, as head honcho to the next person to drive the umpiring space at SFNL forward. However, you won't be getting rid of me that easily. I plan on staying on to help coach, umpire, assist the League and continue in my role with AFL Victoria in Talent ID. We must look to increase our numbers, encourage younger people to get involved and encourage ex-players to take up the whistle.

## **MEDIA REPORT**

The Southern Football Netball League again partnered with GameFace in 2022 to provide the league's media services. All the action and stories across football and netball were captured on the multi platforms of the website, social media, video articles and live streaming.

We had the privilege of sharing amazing stories from clubs across the 11 LGA's this year ranging from ANZAC Day to Pride Round.

The feature match over the ANZAC Day weekend between Dandenong and Cerberus was a great way for us to learn more about our friends in the defence force. Playing Football has become a great opportunity for the Cerberus to develop their sense of comradery and become more resilient.

The courts down at SDNA were covered in pink for an exciting Mother's Day BCNA Round, as the netball competition and standard grows its great to see the relationship between clubs grow in an ode to breast cancer survivors.

Endeavour Hills SFC, Parkdale Vultures NC, Frankston Dolphins FNC and Murrumbeena FNC battled it out for the 2022 Pride Cup. Sport provides communities with an amazing opportunity to support their members, hosting Pride Cups is shown to significantly reduce homophobic language and behaviour amongst teammates. Getting to know the strong women involved in these clubs was a great opportunity for us to learn more about what pride means to our members.

The Hallam Klu-Roong Football Netball Club came together as we paid our respects to the traditional owners of our land for 2022 Reconciliation Week. Later on in the year Murrumbeena celebrated NAIDOC week with a stunning design for their football guernseys and netball a-lines.




## **ClubZone Finals Livestreams**

Hundreds of people tuned in from around the world to watch the 2022 Southern Football Netball League's first finals series since 2019. Matches were streamed from five different venues and resulted in some great memories for all players to cherish. Congratulations again to all the 2022 Premiers who shined on the big stage.

## **Photography**

Amazing photos taken across the divisions resulted in great content, imagery and laughs for all. A special congratulations to Margaret Edwards and Lachie Chugg whose photos were featured on the Australian Football League Facebook page as part of their footy focus competition. Being able to capture the small moments and the big highlights within the league was an honour for Frankie Photography and co.





**Photo by Lachie Chugg** 

**Photo by Margaret Edwards** 

## **2022 PREMIERSHIP WINNERS**





## **SENIOR MENS DIVISION 1**

	Q1	Q2	Q3	Q4
Cheltenham	1.0-6	5.5-35	6.6-42	6.8-44
Cranbourne Eagles	0.3-3	3.3-21	7.5-47	7.8-50

## **RESERVE MENS DIVISION 1**

	Q1	Q2	Q3	Q4
Dingley	1.0-6	2.0-12	6.1-37	7.3-45
Cheltenham	2.0-12	2.0-12	2.1-13	6.5-41

## BEST ON GROUND MEDALLIST

ZAK ROSCOE - CRANBOURNE

## BEST ON GROUND MEDALLIST

LIAM HARD - DINGLEY





## **SENIOR MENS DIVISION 2**

	Q1	Q2	Q3	Q4
Doveton Doves	3.1-19	4.3-27	7.7-49	7.11-53
Chelsea Heights	2.3-15	4.6-30	5.6-36	8.7-55

## **RESERVE MENS DIVISION 2**

	Q1	Q2	Q3	Q4
East Brighton	1.5-11	3.7-25	5.8-38	9.9-63
Hampton Park	1.1-7	2.1-13	6.2-38	6.4-40

## **BEST ON GROUND MEDALLIST**

RYAN O'DELL - CHELSEA HEIGHTS

## **BEST ON GROUND MEDALLIST**MARCUS LAVENDER - EAST BRIGHTON





## **SENIOR MENS DIVISION 3**

	Q1	Q2	Q3	Q4
Murrumbeena	0.8-8	1.11-17	5.15-45	8.17-65
Black Rock	2.0-12	4.4-28	5.4-34	10.6-66

## **RESERVE MENS DIVISION 3**

	Q1	Q2	Q3	Q4
Endeavour Hills	1.0-6	2.0-12	5.1-31	6.2-38
Ashwood	1.5-11	3.7-25	6.9-45	8.17-65

## **BEST ON GROUND MEDALLIST**

**BYRON WRIGHT - BLACK ROCK** 



## **BEST ON GROUND MEDALLIST**

JULIAN HOPKINS - ASHWOOD



## **SENIOR MENS DIVISION 4**

	Q1	Q2	Q3	Q4
Frankston Dolphins	2.6-18	3.10-28	5.12-42	5.13-43
Lyndhurst	3.4-22	3.7-25	5.11-41	6.15-51

## **RESERVE MENS DIVISION 4**

	Q1	Q2	Q3	Q4
Frankston Dolphins	1.7-13	2.11-23	4.11-35	5.14-44
Lyndhurst	3.1-19	5.3-33	7.7-49	8.9-57

## **BEST ON GROUND MEDALLIST**

**CHARLIE GARDINER - LYNDHURST** 


## BEST ON GROUND MEDALLIST

KAINE BUNDY - LYNDHURST

## **2022 PREMIERSHIP WINNERS**







## **UNDER 19S DIVISION 1**

	Q1	Q2	Q3	Q4
Bentleigh Red	2.3-15	4.5-29	6.10-46	14.16-100
Endeavour Hills	0.0	0.3-3	0.3-3	1.3-9

## **UNDER 19S DIVISION 2**

	Q1	Q2	Q3	Q4
Bentleigh Blue	0.3-3	2.5-17	3.6-24	9.7-61
Doveton Doves	2.0-12	5.1-31	7.3-45	8.5-53

**THIRDS** 

	Q1	Q2	Q3	Q4
Bentleigh	1.1-7	2.2-14	6.5-41	7.6-48
Skye	1.1-7	1.4-10	1.7-13	3.9-27

BEST ON GROUND MEDALLIST

JACOB CURRY - BENTLEIGH

**BEST ON GROUND MEDALLIST**JOZIAH NANNUP - DOVETON DOVES

BEST ON GROUND MEDALLIST LACHLAN KIELY - BENTLEIGH





## **WOMENS DIVISION 1**

## Q1 Q2 Q3 Q4 Casey Thunder 1 1.0-6 2.3-15 2.3-15 2.7-19 Endeavour Hills 2.4-16 3.4-22 5.5-35 6.6-42

## **WOMENS DIVISION 2**

	Q1	Q2	Q3	Q4
Black Rock	0.0	2.1-13	5.3-33	7.4-46
Casey Thunder 2	2.4-16	2.5-17	4.6-30	5.8-38

## **BEST ON GROUND MEDALLIST**

ALYSSA WESTON - ENDEAVOUR HILLS

## BEST ON GROUND MEDALLIST GEORGIA HOWES - BLACK ROCK





## **A1 NETBALL**

Dingley	39
Cheltenham	32

## **A2 NETBALL**

Port Melbourne Colts	33
Dingley	28

## **BEST ON COURT MEDALLIST**GEORGIE WHITTLE - CHELTENHAM



## **BEST ON COURT MEDALLIST**

**KELLY NELSON - PORT MELBOURNE COLTS** 



## **A3 NETBALL**

Springvale Districts	38
Dingley	45

## **BEST ON COURT MEDALLIST**

**AUDREY TUIPALA - DINGLEY** 

## **A4 NETBALL**

Mordialloc	25
South Yarra	26

## **BEST ON COURT MEDALLIST**

HAYLEY DEWHURST - MORDIALLOC

## **2022 PREMIERSHIP WINNERS**





## **B1 NETBALL**

Caulfield Bears	41
Bentleigh	26

## **B2 NETBALL**

Mordialloc	35
Black Rock	34

## **BEST ON COURT MEDALLIST**

JADE SNYMAN - BENTLEIGH



## **BEST ON COURT MEDALLIST**

**COURTNEY HENDERSON - MORDIALLOC** 



## **B3 NETBALL**

South Yarra	29
Hampton Park	34

## BEST ON COURT MEDALLIST

EMMA BARRY - HAMPTON PARK

## **B4 NETBALL**

Mordialloc	24
Doveton Doves	45

## **BEST ON COURT MEDALLIST**

TAHLIA SOUKUP - DOVETON DOVES





## **C1 NETBALL**

South Yarra	34
Springvale Districts	26

## **BEST ON COURT MEDALLIST**

**CHEYANNE BINNEY - SPRINGVALE DISTRICTS** 

# Benalgo Bank WETBALL SEMIERS 2022 PEMIERS MISION C3

## **C3 NETBALL**

Parkdale Vultures	33
Port Melbourne Colts	38

## **BEST ON COURT MEDALLIST**

**CHARLOTTE HUGHES - PARKDALE VULTURES** 

## **C2 NETBALL**

Hampton Park	34
Dandenong	27

## **BEST ON COURT MEDALLIST**

MAKI ABRAHAMA - HAMPTON PARK



## **C4 NETBALL**

Clayton	24
Hallam	28

## **BEST ON COURT MEDALLIST**

JAIMI KERR - HALLAM

## **2022 AWARD WINNERS**

## **FOOTBALL BEST & FAIREST**

## Ellis Medallist

(Division 1 Senior B&F) Lucas Walmsley (Dingley)

## **Bennett Medallist**

(Division 2 Senior B&F) Luke Clark (Chelsea Heights)

## Flack Medallist

(Division 3 Senior B&F) Byron Wright (Black Rock)

## **Division 4 Senior B&F**

Andrew Mathers (Frankston Dolphins)

## **Sparrow Medallist**

(Under 19 Division 1 B&F) Liam Hasler (Endeavour Hills)

## **Under 19 Division 2 B&F**

Thomas Clappers (Cranbourne)

## **Division 1 Reserve B&F**

Adrian Russo (Cranbourne)

## **Division 2 Reserve B&F**

Christopher Zisimopoulos (East Brighton)

## **Division 3 Reserve B&F**

Jayden Campbell (Narre South Saints)

& Andrew Phelps (Black Rock)

## **Division 4 Reserve B&F**

Dylan Kerr (Hallam Hawks)

## **Thirds B&F**

Sam Frawley (Sandown)

## **Division 1 Women's B&F**

Christalee Davies (Bentleigh)

## **Division 2 Women's B&F**

Evangelia Nikolitsis (Clayton)

## **FOOTBALL SUPERBOOT AWARD**

## **Division 1 Senior**

Stephen Muller (St.Pauls-McKinnon)

## **Division 2 Senior**

Thomas Shaw (Keysborough)

## **Division 3 Senior**

Paul Tsoucalas (Clayton)

## **Division 4 Senior**

Richard Mathers (Frankston Dolphins)

## **Under 19 Division 1**

Matthew Canning (Bentleigh)

## **Under 19 Division 2**

Oscar Lade (Bentleigh)

## **Division 1 Reserve**

**Brody Stainer (Dingley)** 

## **Division 2 Reserve**

Peter Dye (Hampton Park) & Jacob Caisley (Keysborough)

## **Division 3 Reserve**

Mitchell Whatman (Endeavour Hills)

## **Division 4 Reserve**

Sebastian Tatt (Hallam Hawks)

## **Thirds**

Matthew Bennie (Sandown) & Tobey Harkin (Springvale Districts)

## **Division 1 Women's**

Sarah Wallace (Endeavour Hills)

## **Division 2 Women's**

Georgia Howes (Black Rock)

## **CLUB CHAMPIONS**

## **Division 1**

Dingley Football Netball Club

## **Division 2**

Doveton Doves Football Netball Club

## **Division 3**

Black Rock Football Netball Club

## **Division 4**

Frankston Dolphins Football Netball Club

## **HONOURS**

## **Chairman's Award**

Kellie Peryman (Chelsea Heights)

## **Netball Administrator of the Year**

Marjorie Quiambao (Springvale Districts)

## **Football Administrator of the Year**

Adam King (Cheltenham) - President





#### **NETBALL BEST & FAIREST**

#### **A1**

Tara Cecil (Cranbourne)

#### **A2**

Paris Tatter (Murrumbeena)

#### **A3**

Lesina Lalotoa (Springvale Districts)

#### **A4**

Charlie Howie (Doveton) & Hayley Dewhurst (Mordialloc)

#### **B1**

Samantha Kelly (Cranbourne)

#### **B2**

Jamie Du Cane (Skye)

#### **B3**

Ruby MacKenzie (Parkdale Vultures)

#### **B4**

Chanel Coombs (Mordialloc)

#### C1

Krissel Montoya-Hayes (Springvale Districts)

#### **C2**

Natahlia Poli (Dandenong)

#### **C3**

Cass Keen (Highett)

#### **C4**

Ellen Fitzpatrick (Hallam)

#### **LEADING GOAL SHOOTER**

#### **A1**

Isabelle Hodgson (Dingley)

#### **A2**

Georgia Robinson (Cheltenham)

#### **A3**

Samantha Gabriel (Springvale Districts)

#### **A4**

Jessica Cook (Carrum Patterson Lakes)

#### **B1**

Jodie Brown (Caulfield Bears)

#### **B2**

Tarryn Campbell (Skye)

#### **B3**

Danielle Devlin (Hampton Park)

#### **B4**

Jessica Walter (St.Kilda City)

#### **C1**

Tegan Ryan (Springvale Districts)

#### **C2**

Keeley Miller (Hampton Park)

#### **C3**

Amelia Aliotta (Narre South Saints)

#### **C4**

Kirstin Brice (Dandenong)

### **2022 TEAMS OF THE YEAR**

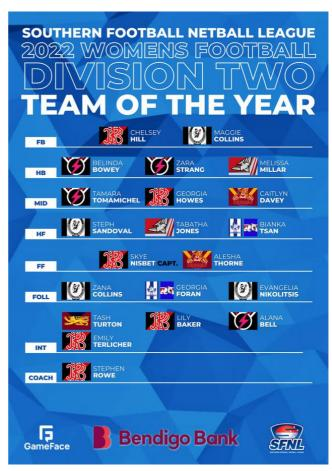
















# **2022 FOOTBALL LADDERS**

#### **SENIOR MENS DIVISION 1**

POS	TEAM	Р	W	L	D	FF	F	Α	%	PTS
1	Cheltenham	18	16	2	0	0	1986	999	198.80	64
2	Cranbourne Eagles	18	14	4	0	0	1855	999	185.69	56
3	St Paul's McKinnon	18	13	5	0	0	1681	1231	136.56	52
4	Dingley	18	12	6	0	0	1596	1113	143.40	48
5	St Kilda City	18	12	6	0	0	1675	1251	133.89	48
6	Springvale Districts	18	8	10	0	0	1280	1374	93.16	32
7	Port Melbourne Colts	18	7	11	0	0	1380	1720	80.23	28
8	Mordialloc	18	5	13	0	0	1018	1671	60.92	20
9	Bentleigh	18	3	15	0	0	1064	1903	55.91	12
10	East Malvern	18	0	18	0	0	716	1990	35.98	0

#### **RESERVE MENS DIVISION 1**

POS	TEAM	Р	W	L	D	FF	F	А	%	PTS
1	Dingley	17	15	2	0	1	1472	629	234.02	64
2	Cranbourne Eagles	17	14	3	0	1	1611	480	335.62	60
3	Springvale Districts	18	15	3	0	0	1524	647	235.55	60
4	Cheltenham	17	10	7	0	1	1140	843	135.23	44
5	Bentleigh	18	9	9	0	0	987	813	121.40	36
6	St Kilda City	18	9	9	0	0	891	1208	73.76	36
7	East Malvern	18	6	12	0	0	833	987	84.40	24
8	Port Melbourne Colts	15	5	10	0	0	674	1643	41.02	20
9	St Paul's McKinnon	18	2	16	0	0	655	1383	47.36	8
10	Mordialloc	16	1	15	0	1	505	1659	30.44	8

#### **SENIOR MENS DIVISION 2**

POS	TEAM	Р	W	L	D	FF	F	Α	%	PTS
1	Chelsea Heights	16	14	2	0	0	1508	671	224.74	56
2	Doveton Doves	16	13	3	0	0	1541	772	199.61	52
3	Keysborough	16	12	4	0	0	1294	833	155.34	48
4	Caulfield Bears	16	11	5	0	0	1306	1043	125.22	44
5	East Brighton	16	7	8	1	0	1144	972	117.70	30
6	Hampton Park	16	7	8	1	0	1269	1255	101.12	30
7	Highett	16	5	11	0	0	1199	1435	83.55	20
8	Skye	16	2	14	0	0	886	1406	63.02	8
9	Heatherton	16	0	16	0	0	451	2211	20.40	0

#### **RESERVE MENS DIVISION 2**

POS	TEAM	Р	W	L	D	FF	F	А	%	PTS
1	East Brighton	15	12	3	0	1	1443	461	313.02	52
2	Doveton Doves	15	12	3	0	1	1091	508	214.76	52
3	Keysborough	16	12	4	0	0	1157	578	200.17	48
4	Hampton Park	16	10	6	0	0	1154	692	166.76	40
5	Skye	15	8	7	0	1	1001	769	130.17	36
6	Caulfield Bears	16	7	9	0	0	898	869	103.34	28
7	Chelsea Heights	16	6	10	0	0	990	797	124.22	24
8	Heatherton	14	2	12	0	0	282	1733	16.27	8
9	Highett	15	0	15	0	0	283	1892	14.96	0

### **SENIOR MENS DIVISION 3**

POS	TEAM	Р	W	L	D	FF	F	А	%	PTS
1	Murrumbeena	16	12	4	0	2	1661	1007	164.95	56
2	Black Rock	18	14	4	0	0	1668	1042	160.08	56
3	Ashwood	18	11	6	1	0	1406	1005	139.90	46
4	Carrum Patterson Lakes	18	11	7	0	0	1570	1064	147.56	44
5	Endeavour Hills	18	9	8	1	0	1385	1349	102.67	38
6	Narre South Saints	18	7	9	2	0	1316	1140	115.44	32
7	Clayton	18	3	15	0	0	1201	1607	74.74	12
8	South Yarra	16	1	15	0	0	661	2654	24.91	4

## **RESERVE MENS DIVISION 3**

POS	TEAM	Р	W	L	D	FF	F	А	%	PTS
1	Endeavour Hills	18	15	3	0	0	1395	780	178.85	60
2	Black Rock	18	14	4	0	0	1181	837	141.10	56
3	Ashwood	18	13	5	0	0	1358	897	151.39	52
4	Murrumbeena	16	8	8	0	2	1221	984	124.09	40
5	Carrum Patterson Lakes	17	8	9	0	1	1232	918	134.20	36
6	Narre South Saints	18	9	9	0	0	1042	1008	103.37	36
7	Clayton	18	2	16	0	0	970	1591	60.97	8
8	South Yarra	15	0	15	0	0	615	1999	30.77	0

#### **SENIOR MENS DIVISION 4**

POS	TEAM	Р	W	L	D	FF	F	А	%	PTS
1	Frankston Dolphins	17	17	0	0	1	2636	587	449.06	72
2	Lyndhurst	18	15	3	0	0	2087	745	280.13	60
3	South Mornington	18	14	4	0	0	1880	1086	173.11	56
4	Hallam	18	13	5	0	0	1695	984	172.26	52
5	Dandenong	18	8	10	0	0	1401	1406	99.64	32
6	Lyndale	18	7	11	0	0	1277	1805	70.75	28
7	Moorabbin Kangaroos	18	7	11	0	0	1316	1988	66.20	28
8	Hampton	18	4	14	0	0	1011	1707	59.23	16
9	Cerberus	18	3	15	0	0	827	2214	37.35	12
10	Doveton Eagles	17	1	16	0	0	666	2274	29.29	4

#### **RESERVE MENS DIVISION 4**

POS	TEAM	Р	W	L	D	FF	F	Α	%	PTS
1	Hallam	13	13	0	0	3	1875	443	423.25	64
2	Frankston Dolphins	12	9	3	0	4	1644	464	354.31	52
3	Lyndhurst	14	9	5	0	2	1386	510	271.76	44
4	Dandenong	15	10	5	0	1	1341	700	191.57	44
5	South Mornington	13	6	7	0	3	1136	825	137.70	36
6	Lyndale	13	4	9	0	1	921	1296	71.06	20
7	Moorabbin Kagnaroos	15	4	11	0	1	868	1407	61.69	20
8	Cerberus	6	1	5	0	0	446	1968	22.66	4
9	Doveton Eagles	11	0	11	0	1	298	2302	12.95	4
10	Hampton	0	0	0	0	0	0	0	0.00	0

# **2022 FOOTBALL LADDERS**

#### **SENIOR WOMENS DIVISION 1**

POS	TEAM	Р	W	L	D	В	FF	FOR	AGST	%	PTS	% WON
1	Casey Thunder 1	15	15	0	0	1	1	997	98	1017.3	60	100.00
2	Endeavour Hills	16	13	3	0	0	1	787	275	286.18	52	81.25
3	Murrumbeena	16	11	5	0	0	0	367	361	101.66	44	68.75
4	Bentleigh	15	8	7	0	1	0	267	400	66.75	32	53.33
5	Narre South Saints	15	7	7	0	1	0	416	424	98.11	28	46.67
6	East Brighton	16	7	9	0	0	0	405	611	66.28	28	43.75
7	Frankston Dolphins	16	4	12	0	0	0	231	473	48.84	16	25.00
8	Hallam	16	2	14	0	0	0	108	936	11.54	8	12.50

#### **SENIOR WOMENS DIVISION 2**

POS	TEAM	Р	W	L	D	В	FF	FOR	AGST	%	PTS	% WON
1	Black Rock	14	12	2	0	2	1	746	148	504.05	48	85.71
2	Casey Thunder 2	15	11	4	0	1	1	516	204	252.94	44	73.33
3	Lyndale	14	8	5	0	2	0	475	257	184.82	32	57.14
4	Clayton	13	6	7	0	3	0	436	187	233.16	24	46.15
5	Skye	14	5	9	0	2	0	250	395	63.29	20	35.71
6	South Yarra	14	1	13	0	2	0	74	795	9.31	4	7.14
7	Moorabbin/ St Paul's McKinnon	13	0	13	0	3	0	150	661	22.69	0	0.00

#### **UNDER 19'S DIVISION 1**

POS	TEAM	Р	w	L	D	В	FF	FOR	AGST	%	PTS	% WON
1	Bentleigh Red	15	15	0	0	3	1	1185	343	345.48	60	100.00
2	Dingley	15	12	3	0	3	0	837	456	183.55	48	80.00
3	Endeavour Hills	16	11	5	0	2	2	732	637	114.91	44	68.75
4	Cheltenham	16	4	11	1	2	1	598	846	70.69	18	28.12
5	Frankston Dolphins	16	3	13	0	2	1	376	1241	30.30	12	18.75

## **UNDER 19'S DIVISION 2**

POS	TEAM	Р	w	L	D	В	FF	FOR	AGST	%	PTS	% WON
1	Bentleigh Blue	18	16	1	1	0	0	1271	584	217.64	66	91.67
2	Doveton Doves	18	9	9	0	0	0	953	794	120.03	36	50.00
3	Cranbourne	18	9	9	0	0	0	881	767	114.86	36	50.00
4	Lyndhurst	18	6	11	1	0	0	797	832	95.79	26	36.11
5	Highett	18	4	13	1	0	0	768	1065	72.11	18	25.00
6	Murrumbeena	18	2	16	0	0	0	620	1248	49.68	8	11.11

#### **THIRDS MENS**

POS	TEAM	Р	W	L	D	В	FF	FOR	AGST	%	PTS	% WON
1	Sandown	18	15	3	0	0	1	1298	582	223.02	60	83.33
2	Skye	18	14	4	0	0	1	1354	577	234.66	56	77.78
3	Bentleigh	18	14	4	0	0	0	1429	700	204.14	56	77.78
4	Springvale Districts	18	13	5	0	0	2	1215	611	198.85	52	72.22
5	Dingley	17	8	9	0	1	3	983	905	108.62	32	47.06
6	Keysborough	17	8	9	0	1	2	846	954	88.68	32	47.06
7	Cheltenham	17	6	11	0	1	0	933	1009	92.47	24	35.29
8	Carrum Patterson Lakes	16	4	12	0	2	2	675	1376	49.06	16	25.00
9	Narre South Saints	18	3	12	0	0	1	485	1276	38.01	12	16.67
10	Endeavour Hills	17	2	15	0	1	0	520	1562	33.29	8	11.76

# **2022 NETBALL LADDERS**

# **DIVISION A1**

POS	TEAM	Р	W	L	D	В	FF	FOR	AGST	%	PTS	% WON
1	Dingley	12	11	1	0	2	0	0	688	379	51	181.53
2	Cheltenham	12	9	3	0	2	0	0	549	411	42	133.58
3	Caulfield Bears	12	6	6	0	2	0	0	485	519	31	93.45
4	Mordialloc	12	6	6	0	2	0	0	461	545	28	84.59
5	Cranbourne	12	5	7	0	2	0	0	395	432	23	91.44
6	Aspendale Arrows	12	3	9	0	2	0	0	455	589	13	77.25
7	Heatherton	12	2	10	0	2	0	0	330	488	12	67.62

# **DIVISION A2**

POS	TEAM	Р	W	L	D	В	FF	FOR	AGST	%	PTS	% WON
1	Port Melbourne Colts	14	12	2	0	0	0	0	557	377	53	147.75
2	Dingley	14	10	3	1	0	0	0	528	461	47	114.53
3	St Pauls McKinnon	14	8	6	0	0	0	0	593	511	36	116.05
4	St Kilda City	14	7	7	0	0	0	0	479	470	31	101.91
5	Cheltenham	14	6	8	0	0	0	0	497	567	30	87.65
6	Murrumbeena	14	5	8	1	0	0	0	427	530	24	80.57
7	Cranbourne	14	4	10	0	0	0	0	457	536	19	85.26
8	Caulfield Bears	14	3	11	0	0	0	0	442	528	16	83.71

# **DIVISION A3**

POS	TEAM	Р	W	L	D	В	FF	FOR	AGST	%	PTS	% WON
1	Springvale Districts	14	13	1	0	0	0	0	660	425	58	155.29
2	East Brighton Vampires	14	9	5	0	0	0	0	569	519	43	109.63
3	Keysborough	14	8	6	0	0	0	0	542	552	39	98.19
4	Dingley	14	8	6	0	0	0	0	492	485	38	101.44
5	South Yarra	14	8	6	0	0	0	0	499	496	36	100.60
6	Cheltenham	14	5	9	0	0	0	0	462	514	28	89.88
7	Aspendale Arrows	14	4	10	0	0	0	0	476	510	20	93.33
8	Hampton	14	1	13	0	0	0	0	412	611	6	67.43

# **DIVISION A4**

POS	TEAM	Р	W	L	D	В	FF	FOR	AGST	%	PTS	% WON
1	Mordialloc	14	12	2	0	0	0	0	575	368	53	156.25
2	Parkdale Vultures	14	8	5	1	0	0	0	485	436	41	111.24
3	Doveton Doves	14	9	4	1	0	0	0	491	376	39	130.59
4	South Yarra	14	8	6	0	0	0	0	420	373	37	112.60
5	Carrum Patterson Lakes	14	6	7	1	0	0	0	492	459	32	107.19
6	Dingley	14	6	6	2	0	0	0	450	493	30	91.28
7	Cheltenham	14	2	12	0	0	0	0	308	485	10	63.51
8	Murrumbeena	14	2	11	1	0	0	0	346	577	10	59.97

# **2022 NETBALL LADDERS**

## **DIVISION B1**

POS	TEAM	Р	W	L	D	В	FF	FOR	AGST	%	PTS	% WON
1	Cranbourne	13	11	2	0	1	0	0	609	436	49	139.68
2	Caulfield Bears	12	10	2	0	2	0	0	560	418	46	133.97
3	Bentleigh	12	8	4	0	2	0	0	491	365	38	134.52
4	Heatherton	13	8	5	0	1	0	0	598	494	38	121.05
5	Springvale Districts	12	5	7	0	2	0	0	400	444	28	90.09
6	St Kilda City	13	6	7	0	1	0	0	456	518	28	88.03
7	Port Melbourne Colts	13	5	8	0	1	0	0	439	422	24	104.03
8	Clayton	12	2	10	0	2	0	0	392	622	6	63.02
9	Aspendale Arrows	12	1	11	0	2	0	0	400	626	4	63.90

## **DIVISION B2**

POS	TEAM	Р	W	L	D	В	FF	FOR	AGST	%	PTS	% WON
1	Mordialloc	14	11	3	0	0	0	0	627	417	50	150.36
2	St Kilda City	14	10	4	0	0	0	0	444	383	45	115.93
3	Skye	14	10	4	0	0	0	0	628	462	40	135.93
4	Black Rock	14	9	5	0	0	0	0	497	466	40	106.65
5	Frankston Dolphins	14	4	8	2	0	0	0	444	503	23	88.27
6	St Pauls McKinnon	14	4	10	0	0	0	0	403	557	21	72.35
7	Keysborough	14	4	9	1	0	0	0	383	475	20	80.63
8	Caulfield Bears	14	2	11	1	0	0	0	383	546	16	70.15

## **DIVISION B3**

POS	TEAM	Р	W	L	D	В	FF	FOR	AGST	%	PTS	% WON
1	South Yarra	14	11	3	0	0	0	0	497	422	50	117.77
2	Hampton Park	14	11	3	0	0	0	0	569	475	49	119.79
3	Parkdale Vultures	14	10	4	0	0	0	0	593	482	48	123.03
4	Bentleigh	14	7	7	0	0	0	0	535	493	33	108.52
5	Port Melbourne Colts	14	6	8	0	0	0	0	441	492	25	89.63
6	Cranbourne	14	5	9	0	0	0	0	512	596	23	85.91
7	Dingley	14	4	9	1	0	0	0	558	574	22	97.21
8	Carrum Patterson Lakes	14	1	12	1	0	0	0	363	534	12	67.98

# **DIVISION B4**

POS	TEAM	Р	W	L	D	В	FF	FOR	AGST	%	PTS	% WON
1	Mordialloc	14	12	2	0	0	0	0	641	438	54	146.35
2	Springvale Districts	14	10	4	0	0	0	0	577	418	46	138.04
3	Doveton Doves	14	12	2	0	0	0	0	523	406	44	128.82
4	Heatherton	14	9	5	0	0	0	0	614	504	40	121.83
5	St Kilda City	14	5	9	0	0	0	0	482	596	24	80.87
6	East Brighton Vampires	14	4	10	0	0	0	0	387	409	18	94.62
7	Bentleigh	14	3	11	0	0	0	0	415	572	13	72.55
8	Skye	14	1	13	0	0	0	0	336	632	4	53.16

# **DIVISION C1**

POS	TEAM	Р	W	L	D	В	FF	FOR	AGST	%	PTS	% WON
1	South Yarra	12	11	0	1	2	0	0	404	248	51	13.58
2	Caulfield Bears	13	10	3	0	1	0	0	407	333	42	9.40
3	Springvale Districts	12	9	3	0	2	0	0	406	277	40	12.21
4	Narre South Saints	12	5	5	1	2	1	0	429	345	32	11.30
5	Parkdale Vultures	13	8	5	0	1	0	0	416	355	32	9.01
6	Highett	13	4	7	2	1	0	0	363	354	23	7.89
7	Frankston Dolphins	12	4	8	0	2	0	0	268	327	22	6.83
8	Carrum Patterson Lakes	12	1	10	0	2	0	1	218	431	8	4.22
9	Doveton Doves	13	1	12	0	1	0	0	320	561	7	4.39

# **DIVISION C2**

POS	TEAM	Р	W	L	D	В	FF	FOR	AGST	%	PTS	% WON
1	Hampton Park	14	11	3	0	0	0	0	495	369	50	134.15
2	East Malvern Panthers	14	11	3	0	0	0	0	502	332	47	151.20
3	Dingley	14	9	4	0	0	1	0	492	373	46	131.90
4	Dandenong	15	8	6	0	0	0	1	515	434	37	118.66
5	Bentleigh	15	6	9	0	0	0	0	452	494	26	91.50
6	Black Rock	14	4	9	1	0	0	0	330	458	20	72.05
7	Springvale Districts	14	2	11	1	0	0	0	261	475	14	54.95
8	Murrumbeena	14	4	10	0	0	0	0	337	449	12	75.06

# **DIVISION C3**

POS	TEAM	Р	W	L	D	В	FF	FOR	AGST	%	PTS	% WON
1	Mordialloc	13	12	1	0	1	0	0	440	281	53	156.58
2	Parkdale Vultures	13	10	2	1	1	0	0	439	322	48	136.34
3	Port Melbourne Colts	12	9	3	0	2	0	0	487	369	39	131.98
4	St Kilda City	13	6	7	0	1	0	0	410	385	30	106.49
5	Highett	13	6	7	0	2	0	0	452	385	26	117.40
6	Narre South Saints	13	6	7	0	1	0	0	408	406	26	100.49
7	Skye	12	5	7	0	2	0	0	323	302	20	106.95
8	Springvale Districts	12	2	9	1	2	0	0	292	342	16	85.38
9	Heatherton	13	0	13	0	2	0	0	178	637	0	27.94

# **DIVISION C4**

POS	TEAM	Р	W	L	D	В	FF	FOR	AGST	%	PTS	% WON
1	Clayton	14	11	3	0	0	0	0	523	348	49	150.29
2	2 Dandenong		11	3	0	0	0	0	568	382	49	148.69
3	Hallam	14	10	4	0	0	0	0	533	384	46	138.80
4	Bentleigh	14	9	5	0	0	0	0	576	465	36	123.87
5	Keysborough	14	6	8	0	0	0	0	376	411	27	91.48
6	Narre South Saints	14	5	9	0	0	0	0	390	453	22	86.09
7	Springvale Districts Blue	14	3	11	0	0	0	0	306	509	12	60.12
8	Springvale Districts Red	14	1	13	0	0	0	0	242	562	6	43.06

# FOOTBALL BEST & FAIREST WINNERS

## **MENS DIVISION 1**

YEAR	NAME	CLUB
1992	C. LANGKAU	OAKLEIGH DISTRICT
1993	R. NORTON	NOBLE PARK
1994	M. WILLIAMS	ST PAULS
1995	M. MCKENZIE	ST PAULS
1996	P. REECE	NOBLE PARK
1997	D. MARTIN	BENTLEIGH
1998	D. MARTIN	BENTLEIGH
1999	D. MARTIN	BENTLEIGH
2000	M. MCKENZIE	ST PAULS
2001	J. HILL	OAKLEIGH DISTRICT
2002	B. CRANAGE	BALWYN
2003	J. MCCALLION	BALWYN
2004	S. CROW	CHELSEA HEIGHTS
2005	V. CURRIE	CLAYTON
2006	M. KENNEDY	BALWYN
2007	P. WINEBERG	CHELSEA HEIGHTS
2008	E. MCKENZIE	CHELTENHAM
2009	J. BRUNO	ST KILDA CITY
2010	R. FLACK	CHELSEA HEIGHTS
2011	E. POYAS	ST KILDA CITY
	ELLIS MEDAL	
2012	A. PURVIS	CLAYTON
2013	S. ARVANITIS	ST KILDA CITY
	D. WILLIAMSON	EAST BRIGHTON
	L. WILSON	ST PAULS
2014	L. WALMSLEY	DINGLEY
2015	S. LAWRY	BENTLEIGH
	L. WILSON	ST PAULS
2016	S. LAWRY	BENTLEIGH
2017	M. KREYMBORG	ST PAULS
2018	M. KREYMBORG	ST PAULS
2019	C.CAREY	EAST MALVERN
2021	C.HORTON-MILNE	DINGLEY
2022	L.WALMSLEY	DINGLEY

## **WOMENS DIVISION 1**

YEAR	NAME	CLUB
2017	S. CARTER	MURRUMBEENA
2018	J. MIFSUD	OAKLEIGH DISTRICT
2019	J. MIFSUD	OAKLEIGH DISTRICT
2021	S. STRATTON	LYNDALE 1
2022 C.DAVIES		BENTLEIGH

### **MENS DIVISION 2**

YEAR	NAME	CLUB
1992	M. JONES	MENTONE
1993	G. FIRTH	ASHWOOD
	T. MULLENGER	COLLINGWOOD DISTRICTS
1994	S. DUNLOP	TOORONGA-MALVERN
1995	T. MULLENGER	COLLINGWOOD DISTRICTS
1996	D. CAMINITI	BALWYN
1997	C. PHELAN	ST KILDA CITY
1998	C. PHELAN	ST KILDA CITY
1999	D. BRIGGS	MORDIALLOC
	D. CROSS	CHELSEA HEIGHTS
	B.CARDONA	HEATHERTON
2000	D. CROSS	CHELSEA HEIGHTS
2001	D. KAPPLER	MURRUMBEENA
2002	M. JAMIESON	EAST BRIGHTON
2003	G. PITTS	OAKLEIGH DISTRICT
2004	J. BYRNE	CANTERBURY
2005	C. PHELAN	ST KILDA CITY
2006	M. FINN	CAULFIELD
2007	T. LAVARS	DINGLEY
2008	G. KREPP	HEATHERTON
2009	R. KRESKAS	SOUTH YARRA
2010	M. DOYLE	SKYE
2011	G. VASSALLO	SPRINGVALE DISTRICTS
2012	S. LAWRY	BENTLEIGH
	BENNETT MEDAL	
2013	S. LAWRY	BENTLEIGH
	G. VASSALLO	SPRINGVALE DISTRICTS
2014	D. MCEWAN	SKYE
2015	G. HUMPHREYS	KEYSBOROUGH
2016	J. PERYMAN	CHELSEA HEIGHTS
2017	J. SMITH	MOUNT WAVERLEY
2018	N. BATTLE	DOVETON EAGLES
2019	M.WETERING	SPRINGVALE DISTRICTS
2021	2021 M.WETERING S	
2022	L.CLARK	CHELSEA HEIGHTS

# **WOMENS DIVISION 2**

YEAR	NAME	CLUB
2018	S. SANDOVAL	CLAYTON
2019	N. HORUA	HALLAM
2021	E. TONE	CASEY THUNDER
2022	E.NIKOLITSIS	CLAYTON

# MENS DIVISION 3 MENS DIVISION 4

YEAR	NAME	CLUB	
1993	C. SMITH	MURRUMBEENA	
1994	D. CARMODY	SOUTH YARRA	
1995	D. HARRISON	SYNDAL-TALLY HO	
1996	P. BRAMLEY	HIGHETT	
	B. ROBINSON	SYNDAL-TALLY HO	
1997	R. BATTEN	BOX HILL PIONEERS	
1998	S. DUNLOP	TOORONGA-MALVERN	
1999	W. BURGESS	DANDENONG WEST	
2000	S. MILLER	TOORONGA-MALVERN	
2001	N. KARALIS	DOVETON EAGLES	
2002	J. WEBB	BLACK ROCK	
2003	F. TOOTOO	MOORABBIN KANGAROOS	
2004	C. WILSON	DOVETON EAGLES	
2005	B. HUGHES	DOVETON EAGLES	
2006	D. CASSET	PARKMORE	
2007	J. SMITH	SOUTH YARRA	
2008	J. WILKIN	MOUNT WAVERLEY	
2009	J. WILKIN	MOUNT WAVERLEY	
2010	J. YAP	SOUTHERN DRAGONS	
2011	J. WILKIN	MOUNT WAVERLEY	
2012	M. O'CALLAGHAN	DOVETON EAGLES	
	D. MACKLIN	SANDOWN COBRAS	
	FLACK MEDAL		
2013	M. MOTT	DOVETON EAGLES	
2014	B. STACEY	MOUNT WAVERLEY	
2015	J. WILKIN	MOUNT WAVERLEY	
2016	C. WILSON	DOVETON EAGLES	
2017	P. WARD	HALLAM	
2018	P. CARROLL	ASHWOOD	
2019	P. CARROLL	ASHWOOD	
2021	2021 D. BREWSTER NARRE SOUTH SAINT:		
2022	B.WRIGHT	BLACK ROCK	

# **MENS DIVISION 5**

YEAR	NAME	CLUB
1993	D. CAMINITI	BOX HILL ADELPHIAN
1994	B. EINSEIDEL	EAST BENTLEIGH
1995	D. WEINLICH	BORONIA PARK

# **U19S DIVISION 2**

YEAR	NAME	CLUB	
1993	D. BEACH	CHELTENHAM ASSUMPTION	
1994	S. PORCH	CARNEGIE	
1995	A. MANNING	EAST BENTLEIGH	
1996	S. MAY	MOORABBIN WEST	
1997	D. HARRISON	DANDENONG WEST	
1998	M. OWEN	CARNEGIE	
2018	P. MAURACHER	CARRUM PATTERSON LAKES	
2019	J. BELFRAGE	SOUTH YARRA	
	C. GARDINER	LYNDHURST	
	S. JACKSON	MOORABBIN KANGAROOS	
2021	A. WILSON	CARRUM PATTERSON LAKES	
	R. BLEEKER	CARRUM PATTERSON LAKES	
2022	A.MATHERS	FRANKSTON DOLPHINS	

# **U19S DIVISION 1**

YEAR	NAME	CLUB
1996	K. ABALOZ	NOBLE PARK
1997	S. FIELD	ST PAULS
1998	J. MILLS	CHELTENHAM
1999	S. ARVANITIS	ST PAULS
2000	V. CURRIE	CLAYTON
2001	Z. JENKINS	CHELTENHAM
2002	M. ARMANSIN	CLAYTON
	SPARROW MEDAL	
2008	B. DILLON	HAMPTON
2009	W. CHUM	ST PAULS
2010	D. GUIRY	HAMPTON
2011	J. PERYMAN	SKYE
2012	B. LAWFORD	BENTLEIGH
2013	K. DAVIDSON	DINGLEY
2014	L. HEYWOOD	DINGLEY
2015	M. BROWN	ST PAULS
2016	C. BYRNE	ST PAULS
2017	A. MALAMAS	CHELTENHAM
2018	G. CAPPIELLO	OAKLEIGH DISTRICT
2019	B. COCHRANE	EAST BRIGHTON
2021	J. O'NEILL	DINGLEY
2022	L.HASLER	ENDEAVOUR HILLS

YEAR	NAME	CLUB	
2021 D. PORTER		MURRUMBEENA	
	T. NGUYEN	BENTLEIGH	
2022 T.CLAPPERS		CRANBOURNE	

# FOOTBALL LEADING GOALKICKERS

### **MENS DIVISION 1**

YEAR	NAME	CLUB	GOALS
1992	J. BENNETT	EAST BRIGHTON	118
1993	C. GOROZIDIS	EAST BRIGHTON	67
1994	S. COATS	NOBLE PARK	104
1995	T. MORWOOD	NOBLE PARK	62
1996	D. SIME	PARKDALE	63
1997	B. CLARKE	CHELTENHAM	55
1998	T. TAVERNA	BALWYN	98
	C. GOROZIDIS	BENTLEIGH	98
1999	C. GOROZIDIS	BENTLEIGH	68
2000	A. STROUD	BALWYN	61
2001	J. PAUL	ST KILDA CITY	75
2002	J. PAUL	ST KILDA CITY	72
2003	A. NEWMAN	ST KILDA CITY	73
2004	M. JAMIESON	EAST BRIGHTON	65
2005	M. WILSON	EAST BRIGHTON	56
2006	T. RIDGWAY	ST PAULS EAST BENTLEIGH	62
2007	D. CASSET	ST KILDA CITY	104
2008	L. JAMES	ST PAULS EAST BENTLEIGH	87
2009	T. RIDGWAY	ST PAULS EAST BENTLEIGH	113
2010	P. SMITH	CHELSEA HEIGHTS	70
2011	D. FRANCIS	EAST BRIGHTON	63
2012	C. GRAHAM	CHELTENHAM	50
2013	L. JAMES	ST PAULS	72
2014	D. FRANCIS	DINGLEY	80
2015	M. RYAN	EAST MALVERN	65
2016	C. MCQUEEN	DINGLEY	64
2017	C. MCQUEEN	DINGLEY	71
2018	S. MULLER	ST PAULS	53
2019	D.FARMER	DINGLEY	52
2021	A. EDWARDS	ST. KILDA CITY	53
2022	S.MULLER	ST.PAULS MCKINNON	77

## **WOMENS DIVISION 1**

YEAR	NAME	CLUB	GOALS
2017	N. CARDAMONE	MORDIALLOC	35
	A. NEIL	MORDIALLOC	35
2018	D. WEARNE	MURRUMBEENA	63
2019	A. WESTON	ENDEAVOUR HILLS	40
2021	C. SLATER	LYNDALE 1	46
2022	S.WALLACE	ENDEAVOUR HILLS	55

### **MENS DIVISION 2**

YEAR	NAME	CLUB	GOALS
1992	K. MCDONALD	ST KILDA CITY	110
1993	K. MCDONALD	CAULFIELD	110
1994	K. MCDONALD	CAULFIELD	114
1995	F. YAMAN	COLLINGWOOD DISTRICTS	100
1996	P. HENDERSON	SPRINGVALE DISTRICTS	75
1997	S. TOBIN	DOVETON EAGLES	56
1998	S. TOBIN	DOVETON EAGLES	63
1999	S. PORCH	HEATHERTON	63
2000	A. HIGGINS	ASHWOOD	49
2001	C. GOROZIDIS	MURRUMBEENA	91
2002	S. COATS	LYNDALE	76
2003	F. RUGOLO	HAMPTON	61
2004	D. FLEMING	CANTERBURY	65
2005	M. TASIYAN	ST KILDA CITY	64
2006	M. DIMACHKI	MOORABBIN KANGAROOS	97
2007	A. QUINN	DINGLEY	129
2008	B. WILLIAMS	HEATHERTON	112
2009	L. KIRKLAND	BLACK ROCK	92
2010	R. SZERSZYN	CLAYTON	105
2011	G. VASSALLO	SPRINGVALE DISTRICTS	58
2012	D. WILLIS	MURRUMBEENA	85
2013	D. WILLIS	MURRUMBEENA	90
2014	L. MCGUINNESS	SKYE	65
2015	D. VELARDO	OAKLEIGH DISTRICT	61
2016	P. SMITH	CHELSEA HEIGHTS	58
2017	P. SMITH	CHELSEA HEIGHTS	60
2018	C. BRYAN	KEYSBOROUGH	73
2019	M. WETERING	SPRINGVALE DISTRICTS	61
2021	M. WETERING	SPRINGVALE DISTRICTS	64
2022	T.SHAW	KEYSBOROUGH	53

## **WOMENS DIVISION 2**

YEAR	NAME	CLUB	GOALS
2018	S. SANDOVAL	CLAYTON	21
2019	N. HORUA	HALLAM	22
2021	T. MULLINS	FRANKSTON DOLPHINS	21
2022	G.HOWES	BLACK ROCK	28

## **MENS DIVISION 3**

YEAR	NAME	CLUB	GOALS
1993	L. LADLOW	EAST CAMBERWELL	70
1994	R. GAMLIN	ST KILDA CITY	78
1995	P. SMIT	CHELSEA HEIGHTS	72
1996	P. BRAMLEY	HIGHETT	103
1997	D. CADDAYE	TOORONGA-MALVERN	75
1998	S. DEWHURST	HIGHETT	59
1999	S. DEWHURST	HIGHETT	80
2000	A. ARENA	LYNDALE	46
2001	C. HOJNACKI	DANDENONG WEST	56
2002	F. RUGOLO	HAMPTON	101
2003	D. FLEMING	CANTERBURY	71
2004	J. MCMAHON	BLACK ROCK	53
2005	M. CRAWLEY	SOUTH YARRA	78
2006	D. CASSET	PARKMORE	115
2007	C. SHEEDY	SANDOWN COBRAS	64
2008	S. ROWLEY	SKYE	104
2009	R. RAMSDALE	DOVETON EAGLES	117
2010	M. SCOTT	HAMPTON	59
2011	J. GOUGH	MOUNT WAVERLEY	74
2012	C. SHEEDY	SANDOWN COBRAS	70
2013	P. DYE	DOVETON EAGLES	66
2014	J. GOUGH	MOUNT WAVERLEY	98
2015	T. MARCH	CARRUM PATTERSON LAKES	86
2016	J. GOUGH	MOUNT WAVERLEY	101
2017	T. KUMETAITIS	LYNDALE	65
2018	S. FEEHAN	SPRINGVALE DISTRICTS	49
2019	P.DYE	HAMPTON PARK	67
2021	J. PURCELL	ASKWOOD	59
2022	P.TSOUCALAS	CLAYTON	68
		L	

# **MENS DIVISION 5**

YEAR	NAME	CLUB	GOALS
1993	S. NICOL	MOORABBIN WEST	85
1994	M. CREAK	BORONIA PARK	102
1995	M. CREAK	BORONIA PARK	63

# **U19S DIVISION 2**

YEAR	NAME	CLUB	GOALS
2021	S.TATT	HALLAM	21
2022	O.LADE	BENTLEIGH	41

## **MENS DIVISION 4**

YEAR	NAME	CLUB	GOALS
1993	B. DAWSON	SYNDAL-TALLY HO	128
1994	S. MURPHY	HEATHERTON	88
1995	B. SIPTHORPE	MOUNT WAVERLEY CATHOLIC	106
1996	D. BRADLEY	DANDENONG WEST	76
1997	S. PONTER	LYNDALE	74
1998	B. RAND	MOUNT WAVERLEY CATHOLIC	62
2018	H. BROWNING	LYNDHURST	50
2019	A.WILSON	CARRUM PATTERSON LAKES	63
2021	A. WILSON	CARRUM PATTERSON LAKES	43
2022	R.MATHERS	FRANKSTON DOLPHINS	79

## **U19S DIVISION 1**

YEAR	NAME	CLUB	GOALS
1996	R. SZERSZYN	SPRINGVALE DISTRICTS	58
1997	J. BOULTER	PARKDALE	51
1998	K. BRADY	PARKDALE	42
1999	J. STODDART	NORTH DANDENONG	68
2000	A. MCKENZIE	CHELTENHAM	62
2001	A. MCKENZIE	CHELTENHAM	26
2002	T. RASCOE	CLAYTON	44
	E. NASSRALLAH	CLAYTON	44
2008	B. ROGERS	CHELTENHAM ROSELLAS	51
2009	S. THOMPSON	MURRUMBEENA	81
2010	T. MAYOR	SKYE	69
2011	L. HUNTINGTON	ST KILDA CITY	79
2012	R. MCCONVILLE	SKYE	52
2013	R. MCCONVILLE	SKYE	63
	J. FRY	CHELSEA HEIGHTS	63
2014	N. LOWRIE	BENTLEIGH	70
2015	M. TALARICO	DINGLEY	101
2016	M. LEFAU	ST KILDA CITY	69
2017	J. WAITE	PARKMORE/SPRING-	50
2018	A. MILLS	VALE DISTRICTS	45
2019	M. MCNAUGHTON	ST.KILDA CITY	44
2021	C. BROWN	BENTLEIGH RED	23
2022	M.CANNING	BENTLEIGH	30

\*KNOWN AS UNDER 18 (1996-1997), THIRDS (1998-2000), COLTS (2002, 2008-2012)

# FOOTBALL GRAND FINALS BEST ON GROUND

#### **MENS DIVISION 1**

YEAR	NAME	CLUB
1993	A. HIBBETT	EAST BRIGHTON
1994	D. STAFFIERI	NOBLE PARK
1995	D. EDWARDS	PARKDALE
1996	C. MCIVER	NOBLE PARK
1997	D. MCKEE	NOBLE PARK
1998	M. BORDIGNON	BALWYN
1999	J. TAYLOR	BALWYN
2000	R. SMITH	BALWYN
2001	M. GALLAGHER	CLAYTON
2002	F. BIZZOTTO	ST KILDA CITY
2003	L. WILSON	ST PAULS
2004	M. CAMPBELL	EAST BRIGHTON
2005	B. CRANAGE	BALWYN
2006	D. RAJIC	CLAYTON
2007	B. ZOSENS	ST KILDA CITY
2008	S. SZILLER	ST PAULS
2009	M. SILVER	ST KILDA CITY
2010	M. MCPHEE	ST KILDA CITY
2011	H. BARNES	ST PAULS
2012	P. LARSEN	EAST BRIGHTON
2013	A. GILBERT	ST PAULS
2014	B. DOUTHIE	EAST BRIGHTON
2015	J. PEET	DINGLEY
2016	C. HORTON-MILNE	DINGLEY
2017	D. ADES	DINGLEY
2018	C. BYRNE	ST PAULS
2019	C. HORTON-MILNE	DINGLEY
2022	Z.ROSCOE	CRANBOURNE
		1

# **WOMENS DIVISION 1**

YEAR	NAME	CLUB
2017	G. BIBBY	MURRUMBEENA
2018	S. CARTER	MURRUMBEENA
2019	S. STRONG	ENDEAVOUR HILLS
2022	A.WESTON	ENDEAVOUR HILLS

# **WOMENS DIVISION 2**

YEAR	NAME	CLUB
2018	S. SANDOVAL	MURRUMBEENA
2019	E. HOGAN	LYNDALE
2022	G.HOWES	BLACK ROCK

### **MENS DIVISION 2**

YEAR	NAME	CLUB
1993	E. RYDER	CHELTENHAM
1994	A. STOCKER	CAULFIELD
1995	T. MULLENGER	COLLINGWOOD DISTRICTS
1996	T. ELLIOTT	ASHWOOD
1997	D. CAMINITI	BALWYN
1998	V. CLARK	ST KILDA CITY
1999	D. SIMMONS	MORDIALLOC
2000	T. COOTE	CHELSEA HEIGHTS
2001	G. FIRTH	ASHWOOD
2002	M. BILUCAGLIA	EAST BRIGHTON
2003	J. COUCHI	MURRUMBEENA
2004	P. POELSMA	HIGHETT
2005	B. ZOSENS	ST KILDA CITY
2006	M. SZYMANSKI	HEATHERTON
2007	G. VASSALLO	SPRINGVALE DISTRICTS
2008	T. LAVARS	DINGLEY
2009	T. SAUER	HEATHERTON
2010	J. ISAAC	CLAYTON
2011	J. ELLEN	HIGHETT
2012	T. HOTTON	EAST MALVERN
2013	M. BUDDS	BENTLEIGH
2014	S. FRAGIACOMO	MORDIALLOC
2015	A. HOWISON	OAKLEIGH DISTRICT
2016	S. MCANULTY	PORT MELBOURNE COLTS
2017	M. BAXTER	CHELSEA HEIGHTS
2018	T. BROWN	HIGHETT
2019	C. CARMODY	DOVETON EAGLES
2022	R.O'DELL	CHELSEA HEIGHTS



### **MENS DIVISION 3**

YEAR	NAME	CLUB
1993	G. BARCLAY	MURRUMBEENA
1994	M. HARNETT	ST KILDA CITY
1995	S. GATES	CHELSEA HEIGHTS
1996	P. BRAMLEY	HIGHETT
1997	M. KOETSIER	BOX HILL PIONEERS
1998	P. CIPRIANI	HEATHERTON
1999	S. LANG	HIGHETT
2000	J. YOUNG	LYNDALE
2001	B. HUGHES	TOORONGA-MALVERN
2002	T. EVANS	HAMPTON
2003	J. BYRNE	CANTERBURY
2004	F. TOOTOO	MOORABBIN KANGAROOS
2005	M. DIMACHKI	MOORABBIN KANGAROOS
2006	D. ARMANSIN	PARKMORE
2007	J. WILKIN	MOUNT WAVERLEY
2008	S. KEATING	SOUTH YARRA
2009	M. WATTS	SKYE
2010	M. SCOTT	HAMPTON
2011	J. YAP	SOUTHERN DRAGONS
2012	H. HARCOURT	MOORABBIN KANGAROOS
2013	C. WILSON	DOVETON EAGLES
2014		
2015	J. KRIEGER	BLACK ROCK
2016	D. CINCOTTA	MOUNT WAVERLEY
2017	M. CALLINAN	DOVETON EAGLES
2018	T. WILLS	SPRINGVALE DISTRICTS
2019	N.CARVER	HAMPTON PARK
2022	B.WRIGHT	BLACK ROCK

# **MENS DIVISION 4**

YEAR	NAME	CLUB
1993	D. CARMODY	SOUTH YARRA
1994	M. JOY	SYNDAL-TALLY HO
1995	M. HAJ	DOVETON EAGLES
1996	T. CLANCY	CHELTENHAM ASSUMPTION
1997	A. TODD	CARRUM DOWNS
1998	R. JEFFERIES	MOUNT WAVERLEY CATHOLIC
2018	J. MILLER	CERBERUS
2019	M. SYMONS	SOUTH YARRA
2022	C.GARDINER	LYNDHURST

### **MENS DIVISION 5**

YEAR	NAME	CLUB
1993	C. MILBURN	MOORABBIN WEST
1994	G. BROOKS	EAST BENTLEIGH
1995	W. MOULD	LYNDALE

## **U19S DIVISION 1**

YEAR	NAME	CLUB
1996	J. WILLIAMS	CHELTENHAM
1997	M. ODACHOWSKI	SPRINGVALE DISTRICTS
1998	C. DIGGEDEN	PARKDALE
1999	A. MCQUEEN-PARTON	SURREY PARK
2000	C. BLAKE	CHELTENHAM
2001	Z. JENKINS	CHELTENHAM
2002	S. SCHELLEBECK	CLAYTON
2008	Z. MOUSOULIS	CHELTENHAM
2009	H. NIDAM	ST KILDA CITY
2010	S. FOX	SKYE
2011	H. SULLIVAN	ST KILDA CITY
2012	M. BACKMAN	BENTLEIGH
2013	W. NASH	MURRUMBEENA
2014	J. GADAKIS	BENTLEIGH
2015	O. GABELICH	ST KILDA CITY
2016	V. DANG	ST KILDA CITY
2017	A. LUCARELLI	OAKLEIGH DISTRICT
2018	B. STAINER	DINGLEY
2019	T. LAFITUANAI	ST.KILDA CITY
2022	J.CURRY	BENTLEIGH

# **U19S DIVISION 2**

YEAR	NAME	CLUB
2022	J.NANNUP	DOVETON DOVES

\*KNOWN AS UNDER 18 (1996-1997), THIRDS (1998-2000), COLTS (2002, 2008-2012)

# NETBALL BEST & FAIREST WINNERS

### **DIVISION A1**

YEAR	NAME	CLUB
2012	S. WONNACOTT	DINGLEY
	J. REGNIER	HEATHERTON
2013	M. KIBEL	HEATHERTON
	N. STRONG	ST KILDA CITY
2014	M. RUSSO	BENTLEIGH
2015	A. WISE	DINGLEY
2016	A. WISE	DINGLEY
	R. SAMASON	HEATHERTON
2017	R. SAMASON	HEATHERTON BLACK
2018	C. DE GARIS	MORDIALLOC
2019	C. DE GARIS	MORDIALLOC
2021	K. PATTERSON	CAULFIELD BEARS
2022	T.CECIL	CRANBOURNE

## **DIVISION A3**

YEAR	NAME	CLUB
2013	J. PATON	LYNDALE
2014	J. PATON	LYNDALE
2015	M. COOK	HEATHERTON
2016	T. O'SEI	CLAYTON
2017	B. VIECELI	KEYSBOROUGH
2018	R. KWONG	BLACK ROCK
	E. HEWITSON	DINGLEY GOLD
2019	O. MAY	MURRUMBEENA
2021	L. LALOTOA	FRANKSTON DOLPHINS
2022	L.LALOTOA	SPRINGVALE DISTRICTS

## **DIVISION B1**

YEAR	NAME	CLUB
2015	S. RAYMENT	BLACK ROCK
2016	K. LOYD	HEATHERTON
2017	K. HARRISON	SKYE
2018	L. REISS	OAKLEIGH DISTRICT
2019	T. HISCOCK	CAUFIELD BEARS
2021	C. GILLEY	ASPENDALE ARROWS
	J. KICK	BLACK ROCK
2022	S.KELLY	CRANBOURNE

### **DIVISION A2**

YEAR	NAME	CLUB
2013	S. FISCHER	DINGLEY
2014	J. BAKER	ST KILDA CITY
2015	B. RIDDELL	HEATHERTON
2016	G. HEALEY	ST PAULS
2017	C. WEISKE	HEATHERTON
2018	E. FELBERG	CAULFIELD
2019	K. PATTERSON	ST.KILDA CITY
2021	A. WONNACOTT	DINGLEY
2022	P.TATTER	MURRUMBEENA

## **DIVISION A4**

YEAR	NAME	CLUB
2014	C. ROBERTS	BENTLEIGH
2015	M. MATI	KEYSBOROUGH
	T. MCARTNEY	DINGLEY
	E. NAISMITH	HEATHERTON
2016	L. KILFOYLE	DINGLEY
2017	Y. LIPPOLD	ST KILDA CITY
2018	K. EBERT	HEATHERTON BLACK
2019	T. WILLIS	MORDIALLOC
2021	T. HISCOCK	CAUFIELD BEARS
2022	C.HOWIE	DOVETON DOVES
	H.DEWHURST	MORDIALLOC

## **DIVISION B2**

YEAR	NAME	CLUB
2015	T. POTTER	DANDENONG
2016	M. MAIR	LYNDHURST
2017	A. FLARVE	HEATHERTON
2018	M. MARINO	MORDIALLOC RED
2019	M. QUINN	HEATHERTON
2021	H. DEWHURST	MORDIALLOC
2022	J.DU CANE	SKYE



# **DIVISION B3**

YEAR	NAME	CLUB
2016	K. BLACKMAN	BENTLEIGH
2017	N. HILL	OAKLEIGH DISTRICT
2018	C. COTTON	LYNDHURST
	C. HENDERSON	HEATHERTON
2019	H. SMITH	HEATHERTON
2021	O. GRYSZAN	SDNA U17S
2022	R.MACKENZIE	PARKDALE VULTURES

# **DIVISION C1**

YEAR	NAME	CLUB
2018	T. POTTER	LYNDHURST
2019	J. HANDS	HAMPTON
	K. TERRELL	HIGHETT
2021	E. RIDOUT	FRANKSTON DOLPHINS
2022	K.MONTOYA-HAYES	SPRINGVALE DISTRICTS

# **DIVISION C3**

YEAR	NAME	CLUB
2022	C.KEEN	HIGHETT

# **DIVISION B4**

YEAR	NAME	CLUB	
2016	A. LEMANA DANDENONG		
2017	S. ROBINSON	KEYSBOROUGH	
	A. WRIGHT	MORDIALLOC	
2018	M. FLORO HIGHETT		
2019	M. ADES	M. ADES DINGLEY	
2021	C. VAN ELEWOUD	DINGLEY	
2022	C.COOMBS	MORDIALLOC	

# **DIVISION C2**

YEAR	NAME	CLUB
2019	A. FREDRICKSON	CLAYTON
2021	K. PORTER	DINGLEY
2022	N.POLI	DANDENONG

## **DIVISION C4**

YEAR	NAME	CLUB
2022	E.FITZPATRICK	HALLAM

# **UNDER 19S**

YEAR	NAME	CLUB
2016	D. TOMASELLI	MORDIALLOC ONE
	G. REYNOLDS	DINGLEY TWO
	O. SELBST	DINGLEY ONE

# **NETBALL LEADING GOAL SHOOTERS**

#### **DIVISION A1**

YEAR	NAME	CLUB	GOALS
2016	S. O'SHEA	CAULFIELD	476
2017	R. SAMASON	HEATHERTON BLACK	351
2018	E. MORRIS	MORDIALLOC	324
2019	S. O'SHEA	CAUFIELD	301
2021	I. HODGSON	DINGLEY	353
2022	I.HODGSON	DINGLEY	340

**DIVISION A3** 

YEAR	NAME	CLUB	GOALS
2016	A. COOPER	DINGLEY	328
2017	A. COOPER	DINGLEY	275
2018	B. WARAS-CARSTENSEN	DINGLEY GOLD	576
2019	J. THOMPSON	MURRUMBEENA	385
2021	N. CARMENI	DINGLEY	364
2022	S.GABRIEL	SPRINGVALE DISTRICTS	418

## **DIVISION B1**

YEAR	NAME	CLUB	GOALS
2016	S. POORT	BLACK ROCK	360
2017	V. SHEPPARD	HEATHERTON	526
2018	N. CARMENI	DINGLEY GOLD	454
2019	N. CARMENI	DINGLEY	318
2021	H. CATHERINE	CLAYTON	224
2022	J.BROWN	CAULFIELD BEARS	418

### **DIVISION B3**

YEAR	NAME	CLUB	GOALS
2016	R. SAUNDERS	BENTLEIGH	238
2017	J. COOK	CARRUM PATTERSON LAKES	274
2018	F. DAWKINS	EAST BRIGHTON	383
2019	E. HEITMANN	HAMPTON	300
2021	B. GIBSON	PARKDALE VULTURES	359
2022	D.DEVLIN	HAMPTON PARK	330

#### **DIVISION C1**

YEAR	NAME	CLUB	GOALS
2018	L. FINKELDE	HEATHERTON	331
2019	B. WIRAMANADEN	OAKLEIGH DISTRICT	294
2021	S. KENT	FRANKSTON DOLPHINS	270
2022	T.RYAN	SPRINGVALE DISTRICTS	236

### **DIVISION C3**

YEAR	NAME	CLUB	GOALS
2022	A.ALIOTTA	NARRE SOUTH SAINTS	286

#### **DIVISION A2**

YEAR	NAME	CLUB	GOALS
2016	G. HEALEY	ST PAULS	355
2017	S. BARTLETT	HEATHERTON	507
2018	A. SIEDLE	CHELTENHAM	418
2019	B. WARAS-CARSTENSEN	DINGLEY	387
2021	B. WARAS-CARSTENSEN	DINGLEY	220
2022	G.ROBINSON	CHELTENHAM	351

#### **DIVISION A4**

YEAR	NAME	CLUB	GOALS
2016	C. MCANDREW	HEATHERTON WHITE	210
2017	B. WARAS-CARSTENSEN	DINGLEY GOLD	321
2018	J. THOMPSON	MURRUMBEENA	405
2019	F. DAWKINS	EAST BRIGHTON	480
2021	F. JOE	EAST BRIGHTON	496
2022	Ј.СООК	CARRUM PATTERSON LAKES	312

## **DIVISION B2**

YEAR	NAME	CLUB	GOALS
2016	M. MAIR	LYNDHURST	370
2017	M. PIPER	DINGLEY GOLD	289
2018	T. BOWTELL	MORDIALLOC RED	525
2019	V. SHEPPARD	HEATHERTON	300
2021	J. EMERY	MURRUMBEENA	250
2022	T.CAMPBELL	SKYE	310

## **DIVISION B4**

YEAR	NAME	CLUB	GOALS
2016	B. MILLER	CHELTENHAM	340
2017	R. MASTROIANNI	KEYSBOROUGH	259
2018	S. PURCELL	LYNDALE	241
2019	P. BYERS-TYMMS	DINGLEY	228
2021	D. EGAN	HIGHETT	383
2022	J.WALTER	ST.KILDA CITY	336

#### **DIVISION C2**

YEAR	NAME	CLUB	GOALS
2019	C. DONALD	KEYSBOROUGH	299
2021	A. ALIOTTA	NARRE SOUTH SAINTS	247
2022	K.MILLER	HAMPTON PARK	271

#### **DIVISION C4**

YEAR	NAME	CLUB	GOALS
2022	K.BRICE	DANDENONG	304

### **UNDER 19S**

YEAR	NAME	CLUB	GOALS
2016	S.HEENAN	DINGLEY TWO	160

# NETBALL GRAND FINALS BEST ON COURT

#### **DIVISION A1**

YEAR	NAME	CLUB
2012	M. KIBEL	HEATHERTON
2013	S. WONNACOTT	DINGLEY
2014	T. BICKHAM	HEATHERTON
2015	A. WISE	DINGLEY
2016	Z. MIFSUD	HEATHERTON
2017	R. SAMASON	HEATHERTON BLACK
2018	C. DEGARIS	MORDIALLOC
2019	E. THOMPSON	HEATHERTON
2022	G.WHITTLE	CHELTENHAM

#### **DIVISION A3**

YEAR	NAME	CLUB
2013	E. BALFOUR	BENTLEIGH
2014	M. TAYLOR	DINGLEY
2015	Z. TEOH	CAULFIELD
2016	HM. ASHIN	HEATHERTON
2017	L. KILFOYLE	DINGLEY
2018	S. HEENAN	DINGLEY GOLD
2019	O. MAY	MURRUMBEENA
2022	A.TUIPALA	DINGLEY

## **DIVISION B1**

YEAR	NAME	CLUB
2015	S. HANDSON	HIGHETT
2016	R. GOODEAR	BLACK ROCK
2017	J. BROWN	CAULFIELD
2018	F. DAWKINS	EAST BRIGHTON
2019	T. HISCOCK	CAUFIELD
2022	J.SNYMAN	BENTLEIGH

## **DIVISION B3**

YEAR	NAME	CLUB
2016	M. BOROS	MOUNT WAVERLEY
2017	N. HILL	OAKLEIGH DISTRICT
2018	S. DERWIN	HAMPTON
2019	A. MIRABILE	HAMPTON
2022	E.BARRY	HAMPTON PARK

## **DIVISION C1**

YEAR	NAME	CLUB
2018	S. OTAI	LYNDHURST
2019	B. REARK	HAMPTON
2022	C.BINNEY	SPRINGVALE DISTRICTS

# **DIVISION C3**

YEAR	NAME	CLUB
2022	C.HUGHES	PARKDALE VULTURES

#### **DIVISION A2**

YEAR	NAME	CLUB	
2013	G. DONKIN	CARRUM PATTERSON LAKES	
2014	C. OSBORNE	HEATHERTON	
2015	S. STUART	ST KILDA CITY	
2016	M. QUINN	HEATHERTON	
2017	C. WEISKE	HEATHERTON	
2018	S. MATTHEWS	CHELTENHAM	
2019	S. PEACOCK	HEATHERTON	
2022	K.NELSON	PORT MELBOURNE COLTS	

## **DIVISION A4**

YEAR	NAME	CLUB	
2014	S. MURPHY	DOVETON EAGLES	
2015	E. NAISMITH	HEATHERTON	
2016	K. STEWART	HEATHERTON	
2017	H. MCCLUSKEY	HEATHERTON WHITE	
2018	D. THOMPSON	MURRUMBEENA	
2019	M. FRICKER	EAST BRIGHTON	
2022	H.DEWHURST	MORDIALLOC	

## **DIVISION B2**

YEAR	NAME	CLUB	
2015	A. HALL	DANDENONG	
2016	M. LANYON	LYNDHURST	
2017	A. FLARVE	HEATHERTON	
2018	J. VERNALL	MORDIALLOC RED	
2019	K. WHITE	MURRUMBEENA	
2022	C.HENDERSON	MORDIALLOC	

#### **DIVISION B4**

YEAR	NAME	CLUB	
2016	L. GESCHKE	CHELTENHAM	
2017	R. MASTROIANNI	KEYSBOROUGH	
2018	M. D'ARCY	HALLAM YELLOW	
2019	S. HANEY	SOUTH YARRA	
2022	T.SOUKUP	DOVETON DOVES	

### **DIVISION C2**

YEAR NAME		CLUB
2019	B.BLACK	OAKLEIGH DISTRICTS
2022	M.ABRAHAMA	HAMPTON PARK

# **DIVISION C4**

YEAR	NAME	CLUB
2022	J.KERR	HALLAM

# UNDER 19S

YEAR	NAME	CLUB	
2016	G.REYNOLDS	DINGLEY TWO	

# FOOTBALL FINALS SERIES FINISHES

## **MENS DIVISION 1**

YEAR	PREMIERS	RUNNERS UP	THIRD	FOURTH	FIFTH
1992	NOBLE PARK	SOUTH MELB. DISTRICT	EAST BRIGHTON	PARKDALE	
1993	EAST BRIGHTON	NOBLE PARK	MOUNT WAVERLEY	SOUTH MELB. DISTRICT	
1994	NOBLE PARK	EAST BRIGHTON	BENTLEIGH	ST PAULS BENTLEIGH	
1995	PARKDALE	NOBLE PARK	CAULFIELD	MT. WAVERLEY- BURWOOD	
1996	NOBLE PARK	PARKDALE	ST PAULS EAST BENTLEIGH	CHELTENHAM	
1997	NOBLE PARK	PARKDALE	CHELTENHAM	CAULFIELD	
1998	BALWYN	NOBLE PARK	BENTLEIGH	PARKDALE	
1999	BALWYN	NOBLE PARK	PARKDALE	ST PAULS EAST BENTLEIGH	CLAYTON
2000	BALWYN	ST PAULS EAST BENTLEIGH	PARKDALE	CHELTENHAM	
2001	CLAYTON	ST KILDA CITY	BALWYN	OAKLEIGH DISTRICT	
2002	ST KILDA CITY	BALWYN	CHELSEA HEIGHTS	CLAYTON	
2003	BALWYN	ST PAULS EAST BENTLEIGH	CHELSEA HEIGHTS	CLAYTON	
2004	EAST BRIGHTON	ST PAULS EAST BENTLEIGH	BALWYN	CHELSEA HEIGHTS	
2005	BALWYN	EAST BRIGHTON	CLAYTON	CHELSEA HEIGHTS	
2006	CLAYTON	ST PAULS EAST BENTLEIGH	BALWYN	CHELTENHAM	
2007	ST KILDA CITY	ST PAULS EAST BENTLEIGH	CLAYTON	CHELTENHAM	
2008	ST PAULS EAST BENTLEIGH	ST KILDA CITY	CHELTENHAM	CLAYTON	
2009	ST KILDA CITY	CHELSEA HEIGHTS	ST PAULS EAST BENTLEIGH	MORDIALLOC	CHELTENHAM
2010	ST KILDA CITY	CHELSEA HEIGHTS	ST PAULS EAST BENTLEIGH	EAST BRIGHTON	MORDIALLOC
2011	ST PAULS EAST BENTLEIGH	EAST BRIGHTON	ST KILDA CITY	CHELTENHAM	CHELSEA HEIGHTS
2012	EAST BRIGHTON	CHELSEA HEIGHTS	ST PAULS	CHELTENHAM	DINGLEY
2013	ST PAULS	EAST BRIGHTON	DINGLEY	CHELSEA HEIGHTS	ST KILDA CITY
2014	EAST BRIGHTON	DINGLEY	ST PAULS	CHELSEA HEIGHTS	CHELTENHAM
2015	DINGLEY	MORDIALLOC	EAST BRIGHTON	EAST MALVERN	ST PAULS
2016	DINGLEY	BENTLEIGH	OAKLEIGH DISTRICT	EAST MALVERN	CLAYTON
2017	DINGLEY	MORDIALLOC	BENTLEIGH	ST PAULS	EAST MALVERN
2018	ST PAULS	EAST MALVERN	MORDIALLOC	DINGLEY	ST KILDA CITY
2019	DINGLEY	CHELTENHAM	EAST MALVERN	PORT MELB. COLTS	ST.PAULS
2021	DINGLEY*	CHELTENHAM	ST. KILDA CITY	PORT MELB. COLTS	EAST MALVERN
2022	CRANBOURNE	CHELTENHAM	ST.KILDA CITY	ST.PAULS MCKINNON	DINGLEY

<sup>\*</sup>Minor Premier due to shortened season

## **MENS DIVISION 2**

YEAR	PREMIERS	RUNNERS UP	THIRD	FOURTH	FIFTH
1992	CHELTENHAM	HIGHETT DISTRICTS	MORDIALLOC	ST KILDA CITY	
1993	CHELTENHAM	TOORONGA- MALVERN	COLLINGWOOD DISTRICTS	CAULFIELD	
1994	CAULFIELD	COLLINGWOOD DISTRICTS	CHELTENHAM	ASHWOOD	
1995	CHELTENHAM	COLLINGWOOD DISTRICTS	TOORONGA- MALVERN	ST KILDA CITY	
1996	ASHWOOD	BALWYN	ST KILDA CITY	CHELSEA HEIGHTS	
1997	BALWYN	ST KILDA CITY	HAMPTON UNITED	SPRINGVALE DISTRICTS	
1998	ST KILDA CITY	SPRINGVALE DISTRICT	ASHWOOD	HAMPTON UNITED	
1999	MORDIALLOC	SURREY PARK	ASHWOOD	HEATHERTON	
2000	CHELSEA HEIGHTS	ASHWOOD	SPRINGVALE DISTRICTS	NORTH KEW	
2001	ASHWOOD	LYNDALE	SPRINGVALE DISTRICTS	MURRUMBEENA	
2002	EAST BRIGHTON	MURRUMBEENA	SPRINGVALE DISTRICTS	LYNDALE	
2003	MURRUMBEENA	HAMPTON	SPRINGVALE DISTRICTS	LYNDALE	
2004	HIGHETT	SPRINGVALE DISTRICTS	LYNDALE	TOORONGA- MALVERN	
2005	ST KILDA CITY	TOORONGA- MALVERN	OAKLEIGH DISTRICT	HEATHERTON	
2006	HEATHERTON	TOORONGA- MALVERN	OAKLEIGH DISTRICT	MOORABBIN KANGAROOS	
2007	SPRINGVALE DISTRICTS	DINGLEY	CAULFIELD	OAKLEIGH DISTRICT	
2008	DINGLEY	HEATHERTON	OAKLEIGH DISTRICT	MURRUMBEENA	
2009	HEATHERTON	SOUTH YARRA	OAKLEIGH DISTRICT	MURRUMBEENA	HIGHETT
2010	CLAYTON	OAKLEIGH DISTRICT	HIGHETT	SOUTH YARRA	MURRUMBEENA
2011	HIGHETT	BENTLEIGH	SPRINGVALE DISTRICTS	OAKLEIGH DISTRICT	MURRUMBEENA
2012	EAST MALVERN	OAKLEIGH DISTRICT	SKYE	BENTLEIGH	MURRUMBEENA
2013	BENTLEIGH	MORDIALLOC	OAKLEIGH DISTRICT	MURRUMBEENA	SPRINGVALE DISTRICTS
2014	MORDIALLOC	SKYE	HAMPTON	CAULFIELD	HIGHETT
2015	OAKLEIGH DISTRICT	MURRUMBEENA	CAULFIELD	KEYSBOROUGH	SKYE
2016	PORT MELBOURNE COLTS	CAULFIELD	CHELSEA HEIGHTS	SKYE	HIGHETT
2017	CHELSEA HEIGHTS	MURRUMBEENA	KEYSBOROUGH	CAULFIELD	SKYE
2018	HIGHETT	DOVETON EAGLES	KEYSBOROUGH	MURRUMBEENA	CAULFIELD
2019	DOVETON EAGLES	SPRINGVALE DISTRICTS	MURRUMBEENA	KEYSBOROUGH	HAMPTON
2021	SPRINGVALE DISTRICTS*	EAST BRIGHTON	CAUFIELD BEARS	KEYSBOROUGH	HAMPTON PARK
2022	CHELSEA HEIGHTS	DOVETON DOVES	CAULFIELD BEARS	KEYSBOROUGH	EAST BRIGHTON

# **MENS DIVISION 3**

1994 S 1995 1996 1997 1998 H 1999 II 2000 2001 T 2002 2003 C	URRUMBEENA  ST KILDA CITY  CHELSEA HEIGHTS  HIGHETT  BOX HILL PIONEERS HEATHERTON  NORTH KEW  LYNDALE TOORONGA- MALVERN  HAMPTON	NORTH KEW  SOUTH YARRA  HEATHERTON  HEATHERTON  CHELTENHAM ASSUMPTION  HIGHETT  TOORONGA- MALVERN  DOVETON EAGLES	CHELSEA HEIGHTS  EAST CAMBERWELL  SYNDAL-TALLY HO  BOX HILL PIONEERS  NORTH KEW  BORONIA PARK  SOUTH YARRA	ST KILDA CITY  NORTH KEW  SURREY PARK  SURREY PARK  BORONIA PARK  TOORONGA- MALVERN	
1995 1996 1997 1998 H 1999 H 2000 2001 T 2002 2003 C 2004 E	CHELSEA HEIGHTS  HIGHETT  BOX HILL PIONEERS  HEATHERTON  NORTH KEW  LYNDALE  TOORONGA- MALVERN  HAMPTON	HEATHERTON HEATHERTON CHELTENHAM ASSUMPTION HIGHETT TOORONGA- MALVERN DOVETON	CAMBERWELL SYNDAL-TALLY HO BOX HILL PIONEERS NORTH KEW BORONIA PARK SOUTH YARRA	SURREY PARK  SURREY PARK  BORONIA PARK  TOORONGA- MALVERN	
1996 1997 1998 H 1999 H 2000 2001 T 2002 2003 C 2004 E	HEIGHTS HIGHETT BOX HILL PIONEERS HEATHERTON NORTH KEW LYNDALE TOORONGA- MALVERN HAMPTON	HEATHERTON  CHELTENHAM ASSUMPTION  HIGHETT  TOORONGA- MALVERN  DOVETON	HO  BOX HILL PIONEERS  NORTH KEW  BORONIA PARK  SOUTH YARRA	SURREY PARK  BORONIA PARK  TOORONGA- MALVERN	
1997 1998 H 1999 H 2000 2001 T 2002 2003 C 2004 E	BOX HILL PIONEERS HEATHERTON NORTH KEW LYNDALE TOORONGA- MALVERN HAMPTON	HEATHERTON  CHELTENHAM ASSUMPTION  HIGHETT  TOORONGA- MALVERN  DOVETON	PIONEERS  NORTH KEW  BORONIA PARK  SOUTH YARRA	BORONIA PARK  TOORONGA- MALVERN	
1998 F 1999 II 2000 2001 T 2002 2003 C 2004 E	PIONEERS HEATHERTON NORTH KEW LYNDALE TOORONGA- MALVERN HAMPTON	CHELTENHAM ASSUMPTION HIGHETT TOORONGA- MALVERN DOVETON	BORONIA PARK SOUTH YARRA	TOORONGA- MALVERN	
1999 1 2000 2 2001 7 2002 2 2003 C	LYNDALE TOORONGA- MALVERN HAMPTON	ASSUMPTION  HIGHETT  TOORONGA- MALVERN  DOVETON	PARK SOUTH YARRA	MALVERN	
2000 2001 7 2002 2003 C 2004 E	LYNDALE TOORONGA- MALVERN HAMPTON	TOORONGA- MALVERN DOVETON			I
2001 T 2002 2003 C 2004 E	TOORONGA- MALVERN HAMPTON	MALVERN DOVETON	6011=	BORONIA PARK	DANDENONG WEST
2002 2003 C 2004 E	MALVERN HAMPTON		SOUTH YARRA	DOVETON EAGLES	
2003 C	-	LAGLES	CANTERBURY	BLACK ROCK	
2004 E	ANITEDDUSY	BLACK ROCK	DOVETON EAGLES	CANTERBURY	
2005	CANTERBURY	BLACK ROCK	SOUTHERN COBRAS	MOORABBIN KANGAROOS	
2005	BLACK ROCK	MOORABBIN KANGAROOS	CERBERUS	SOUTHERN COBRAS	
r r	MOORABBIN KANGAROOS	NORTH KEW	DOVETON EAGLES	CERBERUS	
2006	PARKMORE	NORTH KEW	BLACK ROCK	MOUNT WAVERLEY	
2007 E	BLACK ROCK	MOUNT WAVERLEY	CANTERBURY	DOVETON EAGLES	
2008 S	OUTH YARRA	CANTERBURY	MOUNT WAVERLEY	SKYE	
2009	SKYE	MOUNT WAVERLEY	DOVETON EAGLES	HAMPTON	
2010	HAMPTON	MOUNT WAVERLEY	MOORABBIN KANGAROOS	SOUTHERN DRAGONS	DANDENONG
2011	SOUTHERN DRAGONS	MOUNT WAVERLEY	MOORABBIN KANGAROOS	SANDOWN COBRAS	DOVETON EAGLES
	MOORABBIN KANGAROOS	SANDOWN COBRAS	DOVETON EAGLES	ASHWOOD	MOUNT WAVERLEY
2013	DOVETON EAGLES	CARRUM PATTERSON LAKES	DANDENONG	MOUNT WAVERLEY	ASHWOOD
2014	MOUNT WAVERLEY / CARRUM PATTERSON LAKES #	MOUNT WAVERLEY / CARRUM PATTERSON LAKES #	LYNDALE	SANDOWN COBRAS	BLACK ROCK
2015 E	BLACK ROCK	MOUNT WAVERLEY	MOORABBIN KANGAROOS	ASHWOOD	CARRUM PATTERSON LAKES
2016	MOUNT WAVERLEY	ASHWOOD	DOVETON EAGLES	HALLAM	SOUTH YARRA
2017	DOVETON EAGLES	ENDEAVOUR HILLS	HALLAM	ASHWOOD	BLACK ROCK
2018	SPRINGVALE DISTRICTS	ENDEAVOUR HILLS	HAMPTON PARK	ASHWOOD	
2019 HA	AMPTON PARK	CLAYTON	ENDEAVOUR HILLS	ASHWOOD	ST.PAULS
2021 B	BLACK ROCK*	CLAYTON	NARRE SOUTH SAINTS	ASHWOOD	EAST MALVERN
2022 E		MURRUMBEENA		CARRUM	

# **MENS DIVISION 4**

YEAR	PREMIERS	RUNNERS UP	THIRD	FOURTH
1993	SOUTH YARRA	SYNDAL-TALLY HO	HEATHERTON	CHELTENHAM ASSUMPTION
1994	SYNDAL-TALLY HO	MOUNT WAVERLEY CATHOLIC	HEATHERTON	CARNEGIE
1995	DOVETON EAGLES	MOUNT WAVERLEY CATHOLIC	BOX HILL PIONEERS	EAST BENTLEIGH
1996	CHELTENHAM ASSUMPTION	MOORABBIN WEST	CARNEGIE	CARRUM DOWNS
1997	LYNDALE	CARRUM DOWNS	DANDENONG WEST	CARNEGIE
1998	MOUNT WAVERLEY CATHOLIC	CANTERBURY	CARNEGIE	MOORABBIN WEST
2018	CERBERUS	LYNDHURST	CARRUM PATTERSON LAKES	FRANKSTON DOLPHINS
2019	SOUTH YARRA	LYNDHURST	FRANKSTON DOLPHINS	HALLAM
2021	CARRUM PATTERSON LAKES*	LYNDHURST	CERBERUS	HALLAM
2022	LYNDHURST	FRANKSTON DOLPHINS	HALLAM	SOUTH MORNINGTON

# **MENS DIVISION 5**

YEAR	PREMIERS	RUNNERS UP	THIRD	FOURTH
1993	MOORABBIN WEST	MOUNT WAVERLEY CATHOLIC	EAST BENTLEIGH	LYNDALE
1994	CARRUM DOWNS	EAST BENTLEIGH	LYNDALE	BORONIA PARK
1995	LYNDALE	BORONIA PARK	BLACK ROCK	BOX HILL NORTH

## **THIRDS**

YEAR	PREMIERS	RUNNERS UP	THIRD	FOURTH
2012	SANDOWN	DINGLEY	CHELSEA HEIGHTS	SOUTHERN DRAGONS
2013	SKYE	CERBERUS	DINGLEY	SANDOWN
2014	DINGLEY	MOUNT WAVERLEY	SKYE	CERBERUS
2015 (RED)	SKYE	SANDOWN	SOUTH YARRA	KEYSBORUGH
2015 (BLUE)	CERBERUS	DINGLEY	CLAYTON	ST.KILDA CITY
2016	CERBERUS	SKYE	DINGLEY	ENDEAVOUR HILLS
2017	CERBERUS	SKYE	DINGLEY	SOUTH YARRA
2018	CHELTENHAM	SKYE	ENDEAVOUR HILLS	SOUTH YARRA
2019	CHELTENHAM	SANDOWN	DINGLEY	SKYE
2021	DINGLEY*	SKYE	SANDOWN	ENDEAVOUR HILLS
2022	BENTLEIGH	SKYE	SANDOWN	SPRIINGVALE DISTRICTS

#### \*Minor Premier due to shortened season

 $<sup>\</sup>ensuremath{\#}$  No result declared due to the abandonment of the 2014 Division 3 Senior Grand Final

# FOOTBALL FINALS SERIES FINISHES

# **WOMENS DIVISION 1**

YEAR	PREMIERS	RUNNERS UP	THIRD	FOURTH
2017	MURRUMBEENA	OAKLEIGH DISTRICT	MORDIALLOC	EAST BRIGHTON
2018	MURRUMBEENA	ENDEAVOUR HILLS	OAKLEIGH DISTRICT	EAST BRIGHTON
2019	ENDEAVOUR HILLS	OAKLEIGH DISTRICT	BENTLEIGH	EAST BRIGHTON
2021	ENDEAVOUR HILLS*	CASEY THUNDER	LYNDALE	EAST BRIGHTON
2022	ENDEAVOUR HILLS	CASEY THUNDER	MURRUMBEENA	BENTLEIGH



# **U19 DIVISION 1**

YEAR	PREMIERS	RUNNERS UP	THIRD	FOURTH	FIFTH
1996	CHELTENHAM	NOBLE PARK	SPRINGVALE DISTRICTS	PARKDALE	
1997	SPRINGVALE DISTRICTS	CHELTENHAM	PARKDALE	NOBLE PARK	
1998	PARKDALE	NORTH DANDENONG	NOBLE PARK	SPRINGVALE DISTRICTS	
1999	SURREY PARK	NORTH DANDENONG	ST PAULS	NOBLE PARK	
2000	CHELTENHAM	CLAYTON	PARKDALE	ST PAULS	
2001	CHELTENHAM	ST PAULS	CLAYTON	PARKDALE	
2002	CLAYTON	ST PAULS- HIGHETT	DANDENONG WEST	CLAYTON	PARKDALE
2008	CHELTENHAM ROSELLAS	HAMPTON	MURRUMBEENA	CHELTENHAM COCKATOOS	
2009	ST KILDA CITY	ST PAULS	SKYE	DINGLEY	MURRUMBEENA
2010	SKYE	DINGLEY	ST KILDA CITY	HAMPTON	CHELTENHAM
2011	ST KILDA CITY	BENTLEIGH	SKYE BLACK	MURRUMBEENA	ST PAULS
2012	BENTLEIGH	MURRUMBEEN A	ST PETERS	SKYE	ST PAULS
2013	MURRUMBEENA	BENTLEIGH	SKYE	ST PAULS	DINGLEY
2014	BENTLEIGH	DINGLEY	CLAYTON	ST PAULS	SKYE
2015	ST KILDA CITY	HAMPTON	DINGLEY	BENTLEIGH	OAKLEIGH DISTRICT
2016	ST KILDA CITY	HAMPTON	OAKLEIGH DISTRICT	ST PAULS	CHELTENHAM
2017	OAKLEIGH DISTRICT	ST KILDA CITY	HALLAM	CHELTENHAM	DINGLEY
2018	DINGLEY	ST KILDA CITY	OAKLEIGH DISTRICT	EAST BRIGHTON	PARKMORE/SPRI NGVALE DISTS
2019	ST.KILDA CITY	DINGLEY	EAST BRIGHTON	BENTLEIGH	OAKLEIGH DISTRICT
2021	BENTLEIGH RED*	ST.KILDA CITY	MORDIALLOC	DINGLEY	CHELTENHAM
2022	BENTLEIGH RED	ENDEAVOUR HILLS	DINGLEY	CHELTENHAM	FRANKSTON DOLPHINS

# **WOMENS DIVISION 2**

YEAR	PREMIERS	RUNNERS UP	THIRD	FOURTH
2018	CLAYTON	LYNDHURST	FRANKSTON DOLPHINS	MURRUMBEENA
2019	LYNDALE	HALLAM	ENDEAVOUR HILLS	SOUTH YARRA
2021	FRANKSTON DOLPHINS *	SOUTH YARRA	CASEY THUNDER	MORDIALLOC
2022	BLACK ROCK	CASEY THUNDER	CLAYTON	LYNDALE



\*Minor Premier due to shortened season

# **U19 DIVISION 2**

YEAR	PREMIERS	RUNNERS UP	THIRD	FOURTH
2021	BENTLEIGH BLUE*	FRANKSTON DOLPHINS	HALLAM	ENDEAVOUR HILLS
2022	BENTLEIGH BLUE	DOVETON DOVES	CRANBOURNE	LYNDHURST

(Known as Under 18 (1996-1997), Thirds (1998-2000), Colts (2002, 2008-2012))

# NETBALL FINALS SERIES FINISHES

## **DIVISION A1**

YEAR	PREMIERS	RUNNERS UP	THIRD	FOURTH
2012	HEATHERTON	DINGLEY	EAST BRIGHTON	ST PAULS
2013	DINGLEY	HEATHERTON	BENTLEIGH	ST PAULS
2014	DINGLEY	HEATHERTON	BENTLEIGH	ST KILDA CITY
2015	DINGLEY	KEYSBOROUGH	HEATHERTON	BENTLEIGH
2016	HEATHERTON	DINGLEY	KEYSBOROUGH	CAULFIELD
2017	HEATHERTON BLACK	DINGLEY	CAULFIELD	KEYSBOROUGH
2018	MORDIALLOC	CAULFIELD	HEATHERTON	DINGLEY
2019	HEATHERTON	DINGLEY	OAKLIEGH DISTRICT	MORDIALLOC
2021	DINGLEY*	HEATHERTON	CAUFIELD BEARS	CHELTENHAM
2022	DINGLEY	CHELTENHAM	CAULFIELD BEARS	MORDIALLOC

## **DIVISION A3**

YEAR	PREMIERS	RUNNERS UP	THIRD	FOURTH
2013	LYNDALE	BENTLEIGH	HIDDEN GROVE	CHELTENHAM
2014	CLAYTON	DINGLEY	CHELTENHAM	CHELSEA HEIGHTS
2015	CAULFIELD	DINGLEY	CARRUM PATTERSON LAKES	BLACK ROCK
2016	HEATHERTON	DINGLEY	ST KILDA CITY	BLACK ROCK
2017	DINGLEY	KEYSBOROUGH	CLAYTON	HEATHERTON
2018	DINGLEY GOLD	ST KILDA CITY	HEATHERTON	DINGLEY RED
2019	MURRUMBEENA	ST.KILDA CITY	SOUTH YARRA	DOVETON EAGLES
2021	DINGLEY*	MURRUMBEENA	ST. KILDA CITY	KEYSBOROUGH
2022	DINGLEY	SPRINGVALE DISTRICTS	EAST BRIGHTON	KEYSBOROUGH

# **UNDER 19S**

YEAR	PREMIERS	RUNNERS UP	THIRD	FOURTH
2016	DINGLEY TWO	DINGLEY ONE	MORDIALLOC ONE	MORDIALLOC TWO

### **DIVISION A2**

YEAR	PREMIERS	RUNNERS UP	THIRD	FOURTH
2013	DINGLEY	CARRUM PATTERSON LAKES	CLAYTON	ST KILDA CITY
2014	HEATHERTON	DINGLEY	BENTLEIGH	ST KILDA CITY
2015	ST KILDA CITY	HEATHERTON	MORDIALLOC	DINGLEY
2016	HEATHERTON	ST PAULS	MORDIALLOC	DINGLEY
2017	HEATHERTON	CAULFIELD	DINGLEY	SOUTH YARRA
2018	CHELTENHAM	HEATHERTON	MURRUMBEENA	CAULFIELD
2019	HEATHERTON	CAULFIELD	OAKLEIGH DISTRICT	MURRUMBEENA
2021	DINGLEY*	HEATHERTON	MURRUMBEENA	CHELTENHAM
2022	PORT MELB. COLTS	DINGLEY	ST.PAULS MCKINNON	ST. KILDA CITY

### **DIVISION A4**

YEAR	PREMIERS	RUNNERS UP	THIRD	FOURTH
2014	DOVETON EAGLES	ST KILDA CITY	BLACK ROCK	LYNDALE
2015	HEATHERTON	ST KILDA CITY	KEYSBOROUGH	DINGLEY
2016	SOUTH YARRA	HEATHERTON WHITE	HEATHERTON BLACK	DINGLEY
2017	DINGLEY GOLD	HEATHERTON WHITE	HEATHERTON BLACK	DINGLEY RED
2018	MURRUMBEENA	HEATHERTON BLACK	CAULFIELD YELLOW	CARRUM PATTERSON LAKES
2019	EAST BRIGHTON	CARRUM PATTERSON LAKES	MORDIALLOC	SPRINGVALE DISTRICTS
2021	CARRUM PATTERSON LAKES*	EAST BRIGHTON VAMPIRES	ST. KILDA CITY	CAUFIELD BEARS
2022	SOUTH YARRA	MORDIALLOC	PARKDALE VULTURES	DOVETON DOVES

<sup>\*</sup>Minor Premier due to shortened season

# NETBALL FINALS SERIES FINISHES

### **DIVISION B1**

YEAR	PREMIERS	RUNNERS UP	THIRD	FOURTH
2015	HIGHETT	MORDIALLOC	DINGLEY	BLACK ROCK
2016	BLACK ROCK	HEATHERTON	BENTLEIGH	DINGLEY
2017	CAULFIELD	DINGLEY	LYNDHURST	HEATHERTON
2018	EAST BRIGHTON	LYNDHURST	OAKLEIGH DISTRICT	DINGLEY GOLD
2019	CAULFIELD	LYNDHURST	DOVETON EAGLES	ASPENDALE ARROWS
2021	ASPENDALE ARROWS*	BLACK ROCK	CLAYTON	MORDIALLOC
2022	CAULFIELD BEARS	BENTLEIGH	CRANBOURNE	HEATHERTON

#### **DIVISION B2**

YEAR	PREMIERS	RUNNERS UP	THIRD	FOURTH
2015	DANDENONG	MOUNT WAVERLEY	ST KILDA CITY	HIGHETT
2016	LYNDHURST	CAULFIELD	SOUTH YARRA	LYNDALE
2017	HEATHERTON	DINGLEY RED	DINGLEY GOLD	DOVETON EAGLES
2018	MORDIALLOC RED	DOVETON EAGLES	KEYSBOROUGH	LYNDALE
2019	HEATHERTON	MURRUMBEENA	ST. KILDA CITY	PARKDALE VULTURES
2021	MORDIALLOC*	LYNDHURST	ST. KILDA CITY	MURRUMBEENA
2022	MORDIALLOC	BLACK ROCK	ST.KILDA CITY	SKYE

### **DIVISION B3**

YEAR	PREMIERS	RUNNERS UP	THIRD	FOURTH
2016	MOUNT WAVERLEY	HEATHERTON	OAKLEIGH DISTRICT	BENTLEIGH
2017	OAKLEIGH DISTRICT	DINGLEY	LYNDHURST	CARRUM PATTERSON LAKES
2018	HAMPTON	MURRUMBEENA	LYNDHURST	DINGLEY
2019	HAMPTON	HEATHERTON	SOUTH YARRA	SPRINGVALE DISTRICTS
2021	KEYSBOROUGH *	BENTLEIGH	PARKDALE VULTURES	SDNA U17
2022	HAMPTON PARK	SOUTH YARRA	PARKDALE VULTURES	BENTLEIGH

### **DIVISION B4**

YEAR	PREMIERS	RUNNERS UP	THIRD	FOURTH
2016	CHELTENHAM	HEATHERTON	KEYSBOROUGH	DANDENONG
2017	KEYSBOROUGH	MORDIALLOC	DINGLEY	LYNDHURST
2018	HALLAM YELLOW	HALLAM RED	LYNDHURST	HIGHETT
2019	SOUTH YARRA	DINGLEY	CHELTENHAM	DANDENONG
2021	EAST BRIGHTON VAMPIRES*	DINGLEY	PARKDALE VULTURES	HIGHETT
2022	DOVETON DOVES	MORDIALLOC	SPRINGVALE DISTRICTS	HEATHERTON

#### **DIVISION C1**

YEAR	PREMIERS	RUNNERS UP	THIRD	FOURTH
2018	LYNDHURST	SOUTH YARRA	HEATHERTON	BLACK ROCK
2019	HAMPTON	MURRUMBEENA	HAMPTON PARK	PARKDALE VULTURES
2021	FRANKSTON DOLPHINS*	MORDIALLOC	NARRE SOUTH SAINTS	PARKDALE VULTURES
2022	SOUTH YARRA	SPRINGVALE DISTRICTS	NARRE SOUTH SAINTS	CAULFIELD BEARS

### **DIVISION C2**

YEAR	PREMIERS	RUNNERS UP	THIRD	FOURTH
2019	LYNDHURST	SOUTH YARRA	HEATHERTON	BLACK ROCK
2021	PORT MELB. COLTS*	DINGLEY	HALLAM	CLAYTON
2022	HAMPTON PARK	DANDENONG	EAST MALVERN	DINGLEY

## **DIVISION C3**

YEAR	PREMIERS	RUNNERS UP	THIRD	FOURTH
2022	PORT MELB. COLTS	PARKDALE VULTURES	MORDIALLOC	ST.KILDA CITY

#### **DIVISION C4**

YEAF	PREMIERS	RUNNERS UP	THIRD	FOURTH
2022	HALLAM	CLAYTON	DANDENONG	BENTLEIGH

<sup>\*</sup>Minor Premier due to shortened season

# **CLUB CHAMPIONS**

	DIVISION 1	DIVISION 2	DIVISION 3	DIVISION 4
YEAR				
1993	Noble Park	Collingwood Districts	Murrumbeena	Heatherton
1994	Noble Park	Caulfield	East Camberwell	Heatherton
1995	Noble Park	Cheltenham	Heatherton	Doveton Eagles
1996	Noble Park	Balwyn	Heatherton	Cheltenham Assumption
1997	Noble Park	Springvale Districts	Heatherton	Lyndale
1998	Noble Park	Springvale Districts	Surrey Park	Mount Waverley Catholic
1999	Noble Park	Surrey Park	North Kew	
2000	St Pauls East Bentlegh	Chelsea Heights	Lyndale	
2001	Clayton	Ashwood	Tooronga-Malvern	
2002	Clayton	Murrumbeena	Hampton	
2003	Balwyn	Hampton	Canterbury	
2004	Balwyn	Highett	Cerberus	
2005	Clayton	Tooronga-Malvern	Doveton Eagles	
2006	Cheltenham	Tooronga-Malvern	North Kew	
2007	St Pauls East Bentlegh	Springvale Districts	Mount Waverley	
2008	St Kilda City	Dingley	Mount Waverley	
2009	St Kilda City	Murrumbeena	Skye	
2010	Chelsea Heights	Highett	Mount Waverley	
2011	Chelsea Heights	Bentleigh / Skye	Mount Waverley	
2012	Chelsea Heights	Skye	Sandown Cobras	
2013	Dingley	Bentleigh	Doveton Eagles	
2014	Dingley	Skye	Mount Waverley	
2015	Dingley	Skye	Black Rock	
2016	Dingley	Heatherton	South Yarra	
2017	Dingley	Heatherton	Hallam	
2018	Dingley	Murrumbeena	Heatherton	Lyndhurst
2019	Dingley	Doveton Eagles	Endeavour Hills	South Yarra
2021	Dingley	Springvale Districts	Black Rock	Carrum Patterson Lakes
2022	Dingley	Doveton Doves	Black Rock	Frankston Dolphins
	DIVISION 5			
1993	Moorabbin West			
1994	Carrum Downs			
1995	Boronia Park			



# **FINANCE REPORT**

# **PAUL SHOEBRIDGE**

#### **TREASURER**

The SFNL had a successful full season return to the fields and courts after the COVID interruptions and the off-field strategies continued to deliver positive results.

The SFNL 2022 financial results achieved a surplus of \$37,172 whilst being lower than the surplus for 2021 of \$48,306, was in line with expectations for a full season of operations.

During COVID, Government grants helped the income to remain operational during that time, grants were less in number post-COVID once we returned to normal operations.

Highlights of our 2022 results are:

- Our turnover of \$2,034,292 was an increase from \$1,416,940 in 2021. In 2022 we were able to complete a full season for the first time in three years.
- Affiliation fees increased by \$11k over 2021 as we were able to complete the full season and did not have to issue credits for cancelled games as we did in 2021.
- We had a record year for finals income of \$344k, Also there were no finals in 2021.
- The turnover for apparel increased by \$113k from 2021. The net margin for apparel increased by \$15k
- Umpiring income increased by \$77k on 2021 levels due no credits being issued for cancelled games as per 2021
- Netball income increased by \$27k due to some rounds being cancelled in 2021.
- Our sponsorship income increased by \$11k from 2021 due increased ball sponsorship from St Kilda and some new smaller partners.
- Other income decreased by \$30k due to no Job Keeper and fewer Government grants this year. We also received an additional \$40k of income with a new service contract to provide the operational requirements of Springvale District Netball Association. Grants from AFL also increased by \$34k to assist in the provision of club development services.

There was a corresponding increase in the League's expenses to \$1,997,120 in 2022 which was an increase of \$628.486 from 2021. Some of the items of note are:

- Finals costs were \$38k over budget partly due to the use of professional gate keeping services and increased security & catering costs to match increased sales.
- Umpiring, filming of games expenses, netball costs and other game costs moved in line with the related income reflecting the increased number of rounds played in 2022.
- The cost of merchandise increased by \$97k in line with increased sales.
- Insurance costs decreased by \$31k as the AFL waived the cost of Public Liability and Asset protection this year. The charge to clubs reduced by the same amount.
- Club Development expenses increased by \$40k in line with the increased funding from AFL.

Our strong net asset position continues to improve as the Financial Strategies implemented over the recent years deliver a more consistent and reliable business outcome. The emergence from the post COVID environment in a stable position places the League well to handle any challenges ahead. Importantly our club receivables continue to be reflective of the great effort put in by our clubs to manage their finances. The improvement in this area is critical for the sustainability of the SFNL and congratulations to those clubs that continue to do better.

# THE SFNL WERE PROUDLY SUPPORTED BY THE FOLLOWING PARTNERS IN 2022

#### MAIOR NAMING RIGHTS PARTNER



#### MAIOR PARTNERS









#### OFFICIAL PARTNERS





































RSEA PARK, LINTON STREET, MOORABBIN VIC 3189 PO BOX | 1018, MOORABBIN VIC 3189

